

# Dear Customer

Please find attached the July 2014 amendment to C/AS5 Acceptable Solution for Buildings used for Business, Commercial and Low Level Storage (Risk Group WB), published by the Ministry of Business, Innovation and Employment. The Ministry of Business, Innovation and Employment combines the former Department of Building and Housing, Department of Labour, Ministry of Economic Development and Ministry of Science and Innovation.

To update your printed copy of C/AS5, please make the following changes:

| Section   | Previous version                 | July 2014 amendment                        |  |  |
|---|----------------------------------|--|--|--|
| C/AS5 Acceptable Solution for Buildings used for Business, Commercial and Low Level Storage (Risk Group WB) |                                  |  |  |  |
| Title pages   | Remove document history/status   | Replace with new document history/status   |  |  |
| References  | Remove page 7/8                  | Replace with new page 7/8                  |  |  |
| Definitions   | Remove pages 9/10, 13–16         | Replace with new pages 9/10, 13-16         |  |  |
| C/AS5 Part 1  | Remove pages 19–22               | Replace with new pages 19–22               |  |  |
| C/AS5 Part 2  | Remove pages 25–30               | Replace with new pages 25–30               |  |  |
| C/AS5 Part 3  | Remove pages 35–38, 45–56        | Replace with new pages 35–38, 45–56        |  |  |
| C/AS5 Part 4  | Remove pages 69/70, 73/74, 79–84 | Replace with new pages 69/70, 73/74, 79-84 |  |  |
| C/AS5 Part 5  | Remove pages 85/86, 91–94        | Replace with new pages 85/86, 91–94        |  |  |
| Appendices  | Remove pages 111–114             | Replace with new pages 111–114             |  |  |
| Index   | Remove page 115/116              | Replace with new page 115/116              |  |  |



# C/AS5

Acceptable Solution for Buildings used for Business, Commercial and Low Level Storage (Risk Group WB)

For New Zealand Building Code Clauses C1-C6 Protection from Fire



## **Using this Acceptable Solution**

The Ministry of Business, Innovation and Employment may amend parts of this Acceptable Solution at any time. People using this Acceptable Solution should check on a regular basis whether new versions have been published. The current version can be downloaded from www.dbh.govt.nz/compliance-documents

Users should make themselves familiar with the preface to the New Zealand Building Code Handbook, which describes the status of Acceptable Solutions and explains other ways of achieving compliance.

Defined words (italicised in the text) are explained in the Building Code Clause A2 and in the Definitions section of this Acceptable Solution. Classified uses of buildings are explained in the Building Code Clause A1.

Enquiries about the content of this document should be directed to:



The Ministry of Business, Innovation and Employment PO Box 10-729, Wellington. Telephone 0800 242 243

Email: info@dbh.govt.nz

Fax 04 494 0290

ISBN: 978-0-478-38176-4 (print) ISBN: 978-0-478-38177-1 (electronic))

# Acceptable Solutions and Verification Methods are available from www.dbh.govt.nz/compliance-documents

#### New Zealand Government

© Ministry of Business, Innovation and Employment 2014

This document is protected by Crown copyright, unless indicated otherwise. The Ministry of Business, Innovation and Employment administers the copyright in this document. You may use and reproduce this document for your personal use or for the purposes of your business provided you reproduce the document accurately and not in an inappropriate or misleading context. You may not distribute this document to others or reproduce it for sale or profit.

The Ministry of Business, Innovation and Employment owns or has licences to use all images and trademarks in this document. You must not use or reproduce images and trademarks featured in this document for any purpose (except as part of an accurate reproduction of this document) unless you first obtain the written permission of the Ministry of Business, Innovation and Employment.

#### Status of C/AS5

This Acceptable Solution C/AS5, for buildings used for business, commercial and low level storage (Risk Group WB), provides a means of compliance with the New Zealand Building Code Clauses C1-C6 Protection from Fire. It is issued under section 22 of the Building Act 2004 as an Acceptable Solution.

This Acceptable Solution is one way that can be used to show compliance with the New Zealand Building Code Clauses C1-C6 Protection from Fire. Other ways of complying with the Building Code are described, in general terms, in the preface of the New Zealand Building Code Handbook.

#### When can you use C/AS5

This Acceptable Solution is effective from 1 July 2014. It can be used to show compliance with the Building Code Clauses C1-C6 Protection from Fire. It does not apply to building consent applications submitted before 1 July 2014.

The previous version, Amendment 2, of this Acceptable Solution can be used to show compliance with the Building Code Clauses C1-C6 Protection from Fire until 28 February 2015. It can be used for building consent applications submitted before 1 March 2015.

| Document History          |  |   |  |  |  |
|---------------------------|--|---|--|--|--|
|                           | Date   | Alterations   |  |  |  |
| New document              | Effective from<br>10 April 2012                              | C/AS5 is a new publication that can be used to show com with the Building Code Clauses C1-C6 Protection from Fir  |  |  |  |
| Amendment 1<br>(Errata 1) | Effective from<br>15 February 2013<br>until 18 June 2014     | pp. 7–8 References<br>pp. 13–14 Definitions<br>p. 22 1.3<br>p. 25 Table 1.2<br>p. 27 2.2.1 and 2.2.3<br>p. 38 Table 3.2<br>p. 39 Figure 3.7   | p. 44 Figure 3.12<br>p. 54 3.15.5<br>p. 74 4.15.6–4.15.8<br>pp. 85–97 5.2.1, 5.3.2, 5.5.4, 5.7.6,<br>Figures 5.3 and 5.7, Table 5.2<br>p. 112 C4.1.2 and C5.1.1<br>p. 116 Index  |  |  |
| Amendment 2               | Effective from<br>19 December 2013<br>until 28 February 2015 | p. 7 References<br>pp. 10 and 15 Definitions<br>pp. 20 and 22 1.1.1, 1.3,<br>Table 2.1<br>pp. 27–28 2.2.1, 2.2.3, 2.2.8<br>p. 30 2.3.1, 2.3.13<br>p. 34 3.3.2<br>p. 49 3.10.4<br>p. 54 3.15.2 | p. 62 4.4.4, 4.4.5<br>p. 69 4.13.5, 4.13.6<br>p. 74 4.16.1<br>pp. 80–82 4.16.11, 4.16.12, 4.17.4,<br>4.17.6<br>p. 95 Figure 5.5<br>p. 104 7.2<br>p. 111 B2.1.1<br>p. 112 C6.1.2  |  |  |
| Amendment 3               | Effective from<br>1 July 2014                                | p. 7 References pp. 10, 14 and 15 Definitions pp. 20–22 1.1.1, 1.1.2, 1.3,  | p. 54 3.15.2<br>p. 69 4.13.6<br>p. 74 4.16.1<br>pp. 80–83 4.16.12, 4.17.2,<br>4.17.5, 4.18, Table 4.1<br>p. 85 5.3.1<br>p. 92, 94 5.6.8, 5.7.6, Tables 5.2/2<br>and 5.3<br>p. 112 C2.1, C4.1.2, C5.1.1<br>p. 116 Index |  |  |

# References

For the purposes of New Zealand Building Code compliance, the New Zealand and other Standards, and other documents referred to in this Acceptable Solution (primary reference documents) shall be the editions, along with their specific amendments, listed below. Where the primary reference documents refer to other Standards or other documents (secondary reference documents), which in turn may also refer to other Standards or other documents, and so on (lower order reference documents), then the applicable version of these secondary and lower order reference documents shall be the version in effect at the date this Acceptable Solution was published.

|                        | Standards New Z                                | Zealand   | Where quoted   |
|------------------------|--|---|--|
|                        | NZS/BS 476:-<br>Part 21: 1987<br>Part 22: 1987 | Fire tests on building materials and structures Methods for determination of the fire resistance of loadbearing elements of construction Methods for determination of the fire resistance of non-loadbearing elements of construction | C5.1.1<br>C5.1.1   |
|                        | AS/NZS 1668:-<br>Part 1: 1998                  | The use of ventilation and air conditioning in buildings Fire and smoke control in multi-compartment buildings  | 3.10.4, 3.10.5, 4.16.12   Amends 2 and 3 Table 2.1, A2.1.1           |
| Errata 1  <br>Feb 2013 | AS/NZS 2918: 200                               | Amend: 1 Domestic solid fuel burning appliances – installation  | 7.1.1, 7.1.2, 7.3.3,<br>7.5.5, 7.5.10 Comment,<br>7.5.12, Figure 7.2 |
|                        | NZS 4232:-<br>Part 2: 1988                     | Performance criteria for fire resisting closures Fire resisting glazing systems   | Definitions  |
|                        | NZS 4332: 1997                                 | Non-domestic passenger and goods lifts  | 6.4.3  |
|                        | NZS 4510: 2008                                 | Fire hydrant systems for buildings  Amend: 1  | Table 2.1, A2.1.1  |
|                        | NZS 4512: 2010                                 | Fire detection and alarm systems in buildings   | Definitions, Table 2.1,<br>2.3.13, 6.2.1,<br>A2.1.1, C6.1.6          |
|                        | NZS 4515: 2009                                 | Fire sprinkler systems for life safety in sleeping occupancies (up to 2000 m²)  | Definitions, 2.3.13 Amend 3 A.11.7, 6.2.1, B3.1.1                    |
|                        | NZS 4520: 2010                                 | Fire resistant doorsets   | 4.2.4, 4.16.6, C6.1.1  |
| Amend 2<br>Dec 2013    | NZS 4541: 2013                                 | Automatic fire sprinkler systems  | Definitions, Table 2.1, 2.3.13, 5.2.2, 6.2.1, B2.1.1                 |
|                        | AS/NZS 5601:-<br>Part 1: 2010                  | Gas installation General installations Amend: 1   | 7.2.1, 7.2.2   |
|                        | Standards Austra                               | alia  |  |
|                        | AS 1366:-<br>Part 1: 1992                      | Rigid cellular plastics sheets for thermal insulation<br>Rigid cellular polyurethane (RC/PUR)<br>Amend: 1   | 4.17.2   |
|                        | Part 2: 1992<br>Part 3: 1992                   | Rigid cellular polyisocyanurate (RC/PIR) Rigid cellular polystyrene – moulded (RC/PS-M)  Amend: 1   | 4.17.2<br>4.17.2   |
|                        | Part 4: 1989                                   | Rigid cellular polystyrene – extruded (RC/PS-E)   | 4.17.2   |



|                      |                               |  | Where quoted                     |
|----------------------|-------------------------------|--|----------------------------------|
|                      | AS 1530:-                     | Methods for fire tests on building materials, components and structures  |                                  |
|                      | Part 1: 1994                  | Combustibility test for materials  | C4.1.1                           |
|                      | Part 2: 1993                  | Test for flammability of materials   | 4.17.8, 4.17.9                   |
|                      | Part 4: 2005                  | Fire-resistance tests of elements of building construction   | 4.5.9, C5.1.1                    |
|                      | AS 1691: 1985                 | Domestic oil-fired appliances – installation   | 7.3.1, 7.3.2                     |
|                      | AS 4072:-<br>Part 1: 2005     | Components for the protection of openings in fire-resistant separating elements Service penetrations and control joints  | C5.1.2                           |
| Errata 1<br>Feb 2013 | 1 411 1. 2003                 | Amend: 1   | 03.1.2                           |
|                      | International Sta             | andards Organisation   |                                  |
|                      | ISO 5660:-                    | Reaction-to-fire tests – Heat release, smoke production and mass loss rate   |                                  |
| Errata 1<br>Feb 2013 | Part 1: 2002<br>Part 2: 2002  | Heat release rate (cone calorimeter method) Smoke production rate (dynamic measurement)  | C4.1.2, C7.1.1, C7.1.2<br>C4.1.2 |
|                      | ISO 9239:-<br>Part 1: 2010    | Reaction to fire tests for flooring Determination of the burning behaviour using a radiant heat source   | 4.17.3, Table 4.2, C2.1          |
| Errata 1<br>Feb 2013 | ISO 9705: 1993                | Fire tests – Full scale room test for surface products   | C4.1.2                           |
|                      | European Stand                | ards Organisation  |                                  |
| Errata 1<br>Feb 2013 |                               |  |                                  |
| reb 2013             | BS EN 12101:-<br>Part 1: 2005 | Smoke and heat control systems<br>Specification for smoke barriers   | Definitions                      |
|                      | <b>Building Researc</b>       | ch Establishment (UK)  |                                  |
|                      | BRE Defect Actio              | n Sheet DAS 131: May 1989 External walls: Combustible external plastics insulation: Horizontal fire barriers   | 5.7.18 Comment                   |
|                      | BRE Report 135:               | 1988   |                                  |
|                      |                               | Fire performance of external thermal insulation for walls in multi-storey buildings. Rogowski B.F., Ramaprasad R., Southern J.R.   | 5.7.18 Comment                   |
|                      | National Fire Pro             | otection Association of America  |                                  |
|                      | NFPA 285: 1998                | Standard method of test for the evaluation of flammability characteristics of exterior non-load -bearing wall assemblies containing components using the intermediate scale, multi-storey test apparatus | 5.8.2                            |
|                      | American Societ               | ty for Testing and Materials   |                                  |
|                      | ASTM D 2898: 20               | 010 Standard practice for accelerated weathering of fire-retardant-treated wood for fire testing   | C7.1.3                           |
|                      | New Zealand Le                | gislation  |                                  |
|                      | Fire Safety and Ev            | vacuation of Buildings Regulations 2006  | Definitions                      |
|                      | Hazardous Substa              | ances and New Organisms Act 1996   | 1.1.5                            |



# **Definitions**

The full list of definitions for italicised words may be found in the New Zealand Building Code Handbook.

**Access route** A continuous route that permits people and goods to move between the apron or *construction* edge of the *building* to spaces within a *building*, and between spaces within a *building*.

**Accessible** Having features to permit use by *people with disabilities*.

Accessible route An access route usable by people with disabilities. It shall be a continuous route that can be negotiated unaided by a wheelchair user. The route shall extend from street boundary or car parking area to those spaces within the building required to be accessible to enable people with disabilities to carry out normal activities and processes within the building.

**Adjacent building** A nearby *building*, including an adjoining *building*, whether or not erected on *other property*.

**Basement** Any *firecell* or part of a *firecell* below the level of the lowest *final exit*.

## Comment:

Because *fire safety systems* are increased with increases in *escape height*, the precautions for *basements* increase with *basement* depth. Thus a single floor *building* with one *basement* level is treated as a two floor *building*, a single floor *building* with three *basement* levels as a four floor *building*.

**Boundary** means any *boundary* that is shown on a survey plan that is approved by the Surveyor-General and deposited with the Registrar-General of Land, whether or not a new title has been issued.

**Building** has the meaning given to it by sections 8 and 9 of the Building Act 2004.

#### Comment:

Notwithstanding the definition of *building*, a number of separated *buildings* cannot be taken as a single *firecell* for the purposes of this Acceptable Solution.

**Building Act 2004 (the Building Act)** means the principal legislation dealing with building controls in New Zealand.

#### Comment:

The *Building Act* applies to the construction, alteration, and demolition of new and existing buildings throughout New Zealand.

**Building Code** means the regulations made under section 400 of the *Building Act 2004*.

**Building consent** means consent to carry out *building* work granted by a *building* consent authority under section 49 of the *Building Act 2004*.

**Building consent authority** has the meaning ascribed to it by section 7 of the *Building Act 2004*.

**Building element** Any structural and non-structural component or assembly incorporated into or associated with a *building*. Included are *fixtures*, services, *drains*, permanent mechanical installations for access, glazing, partitions, ceilings and temporary supports.

**Building height** Building height means the vertical distance between the floor level of the lowest *occupied space* above the ground and the top of the highest occupied floor, but not including spaces located within or on the roof that enclose stairways, lift shafts, or machinery rooms.

**Cavity barrier** A *construction* provided to close openings within a *concealed space* against the passage of *fire*, or to restrict the spread of *fire* within such spaces.

**Chimney** A *non-combustible* structure which encloses one or more *flues*, *fireplaces* or other heating appliances.

**Chimney back** The *non-combustible* wall forming the back of a *fireplace*.



**Chimney breast** The front *fireplace* wall *construction* above the *fireplace* opening.

Chimney jambs The side walls of a fireplace.

Combustible See non-combustible.

**Concealed space** Any part of the space within a *building* that cannot be seen from an *occupied space*.

#### Comment:

This term includes any ceiling space, roof space, space under a raised floor (such as computer rooms, floors, or stages), plenums, spaces under a tiered floor, "left-over spaces" created when some structural element or the like has been covered in; small service or duct spaces within the volume of a *firecell* and the like, but not a *protected shaft*.

**Construct** in relation to a *building*, includes to design, build, erect, prefabricate, and relocate the *building*; and construction has a corresponding meaning.

**Damper blade** A component of a *fire damper* that closes off the airway within a *fire damper* upon detection of *fire* or smoke.

**Dead end** That part of an open path where escape is possible in only one direction.

#### Comment:

Amend 2

Dec 2013

A dead end ceases to exist where the escape route reaches a point in the open path which offers alternative directions of travel, or at a final exit or an exitway.

**Doorset** A complete assembly comprising a door leaf or leaves including any glazed or solid panels adjacent to or over the leaves within the door frame including hardware or other inbuilt features; and a door frame, if any, with its fixings to the wall and, for a sliding or tilting door, all guides and their respective fixings to the lintel, wall or sill.

**Early childhood centre (ECC)** means premises used regularly for the education or care of 3 or more children (not being children of the persons providing the education or care, or children enrolled at a school being provided with education or care before or after school) under the age of six—

- a) by the day or part of a day; but
- b) not for any continuous period of more than seven days.

ECC does not include home based early childhood services.

**Escape height** The height between the floor level in the *firecell* being considered and the floor level of the required *final exit* which is the greatest vertical distance above or below that *firecell*.

#### Comment:

- It is necessary only to use the greatest height to the exits required for the *firecell* being considered, even though the *building* may have other *final exits* at lower or higher levels.
- Where the firecell contains intermediate floors, or upper floors within household units the escape height shall be measured from the floor having the greatest vertical separation from the final exit.

**Escape route** A continuous unobstructed route from any *occupied space* in a *building* to a *final exit* to enable occupants to reach a *safe place*, and shall comprise one or more of the following: *open paths* and *safe paths*.

#### Comment:

Doors are not obstructions in an escape route provided they comply with C/AS1– C/AS7 and D1/AS1.

Amend 3 Jul 2014

**Exitway** All parts of an *escape route* protected by *fire* or *smoke separations*, or by distance when exposed to open air, and terminating at a *final exit*.

**External wall** Any exterior face of a *building* within 30° of vertical, consisting of *primary* and/or *secondary elements* intended to provide protection against the outdoor environment, but which may also contain *unprotected areas*.

# Comment:

A roof is an external wall if within 30° of the vertical.

Foamed plastics Combustible foamed plastic polymeric materials of low density (typically less than 100 kg/m<sup>3</sup>) and are classified as cellular polymers which are manufactured by creating a multitude of fine void (typically 90 to 98%) distributed more or less uniformly throughout the product. Examples of foamed plastics are latex foams, polyethylene foams, polyvinyl chloride foams, expanded or extruded polystyrene foams, phenolic foams, ureaformaldehyde foams, polyurethane foams and polychloropene foams.

- 1. Foamed plastics may be rigid or flexible, but rigid foams are the most common in building products. When burnt they tend to generate high levels of heat energy (kJ/kg) and varying quantities of smoke and other toxic gases depending on the nature and volume of the particular product.
- 2. Where doubt exists as to whether a building material is foamed plastics, an opinion should be sought from a person or organisation with appropriate skill and experience in fire engineering. That opinion should be included with the building consent application to the building consent authority.

**Group Number** The classification number for a material used as a finish, surface, lining, or attachment to a wall or ceiling within an occupied space and determined according to the standard test methods for measuring the properties of lining materials.

#### Comment:

The method for determining a Group Number is described in C/VM2 Appendix A.

**Group sleeping area** A *firecell* containing communal sleeping accommodation for a specified number of people who may or may not be known to one another. Partial subdivision within the firecell is permitted with specific limitation including that no occupied space is fully enclosed and all occupied spaces are open and available to all occupants at any time. A group sleeping area firecell may include spaces for associated direct support functions, such as hygiene facilities and tea making (not cooking) activities, for use by the occupants. It does not include spaces, such as waiting rooms, lounges, dining rooms or kitchens, providing a communal service function for all occupants.

Errata 1 Feb 2013

#### Comment:

- 1. Examples of group sleeping area firecells are dormitories, hospital wards, wharenui, backpacker hostels and ski lodges.
- 2. The maximum number of people permitted in a group sleeping area firecell, and the permitted form of subdivision, will depend on the ability of the occupants to react to the presence of fire and escape to a safe place.

Errata 1 Feb 2013

**Handrail** A rail to provide support to, or assist with the movement of a person.

**Hazardous** Creating an unreasonable risk to people of bodily injury or deterioration of health.

Hazardous substance has the meaning ascribed to it by section 2 of the Fire Service Act 1975 and section 2 of the Hazardous Substances and New Organisms Act 1996.

**Hearth** The insulating floor under the *fire* and in front and at the sides of the fireplace.

Hold-open device A device which holds a smoke control door or fire door open during normal use, but is released by deactivating the device by an automatic fire detection system, allowing the door to close automatically under the action of a selfclosing device.

#### Household unit

- (a) means a building or group of buildings, or part of a building or group of buildings, that is-
  - (i) used, or intended to be used, only or mainly for residential purposes; and
  - (ii) occupied, or intended to be occupied, exclusively as the home or residence of not more than 1 household; but
- (b) does not include a hostel, boarding house, or other specialised accommodation.

**HVAC** An abbreviation for heating, ventilating and airconditioning.

**Insulating material** A material that has a thermal conductivity of less than 0.07 W/mK.

**Insulation** In the context of *fire* protection, the time in minutes for which a prototype specimen of a fire separation, when subjected to the standard test for fire resistance, has limited the transmission of heat through the specimen.



**Integrity** In the context of *fire* protection, the time in minutes for which a prototype specimen of a *fire separation*, when subjected to the *standard test* for *fire* resistance, has prevented the passage of flame or hot gases.

#### Comment:

The precise meaning of *integrity* depends on the type of *building elements* being treated and how it is defined in the *standard test* being used.

Intended use In relation to a building,—

- (a) includes any or all of the following:
  - (i) any reasonably foreseeable occasional use that is not incompatible with the intended use:
  - (ii) normal maintenance:
  - (iii) activities undertaken in response to fire or any other reasonably foreseeable emergency; but
- (b) does not include any other maintenance and repairs or rebuilding.

**Intermediate floor** Any upper floor within a *firecell* which because of its configuration provides an opening allowing smoke or *fire* to spread from a lower to an upper level within the *firecell*.

## Comment:

- 1. Upper floors within *household units* need not meet the specific *fire* safety requirements which apply to *intermediate floors* in all other situations.
- An intermediate floor may be open to the firecell or enclosed with non-fire rated construction. If enclosed with fire rated walls another firecell is created.
- Household units occur only in risk groups SM and SH. Life safety provisions are governed by the limitations in permitted open path lengths.

Errata 1 Feb 2013

 Risk groups SM, SI, CA, WB, WS and VP allow limited area intermediate floors of 20% or 40% of the floor area depending on other fire safety requirements. In other situations C/VM2 is to be used.

**Life rating** The *fire resistance rating* to be applied to elements of *construction* that allows movement of people from their location in a *building* to a *safe place*.

**Means of escape from fire** In relation to a *building* that has a floor area,—

 a) means continuous unobstructed routes of travel from any part of the floor area of that building to a place of safety; and b) includes all active and passive protection features required to warn people of *fire* and to assist in protecting people from the effects of *fire* in the course of their escape from the *fire*.

#### Comment:

Means of escape include features providing visibility in escape routes complying with F6 and signs complying with F8.

**Non-combustible** Materials shall be classified as *combustible* or *non-combustible* when tested to AS 1530 Part 1.

**Notional boundary** The *boundary* which for *fire* safety purposes, is assumed to exist between two *buildings* on the same property under a single land title.

#### Comment:

The notional boundary is assumed to exist in the space between the buildings and is positioned so that each of the buildings would comply with the provisions of the space separation having regards to the amount of its unprotected area. In practice if one of the buildings is existing, the position of the boundary will be set by the space separation factors for that building.

- The siting of the new building which is adjacent to the existing building can be checked to see that it also complies, using a revised notional boundary location that is no closer than 1.0 metre from the existing building.
- Where both buildings are new it is allowable to move the notional boundary between buildings. However in assessing fire spread from one building to the other and vice versa, the notional boundary should not be located any closer than 1.0 metre from the building that is receiving the radiation.

Amend 3 Jul 2014

**Occupant load** The greatest number of people likely to occupy a particular space within a *building*. It is determined by:

- a) dividing the total floor area by the m<sup>2</sup> per person (occupant density) for the activity being undertaken, or
- b) for sleeping areas, counting the number of sleeping (or care) spaces, or
- c) for fixed seating areas, counting the number of seats.

#### Comment:

See Paragraphs 1.4.5 (for fixed seating) and 1.4.6 (for sleeping areas) where appropriate.



**Occupied space** Any space within a *building* in which a *person* will be present from time to time during the *intended use* of the *building*.

**Open path** That part of an *escape route* (including *dead ends*) within a *firecell* where occupants may be exposed to *fire* or smoke while making their escape.

**Open space** Open space means land on which there are, and will be, no *buildings* and which has no roof over any part of it other than overhanging eaves.

**Other property** Any land or *buildings* or part of any land or *buildings*, that are:

- a) not held under the same allotment; or
- b) not held under the same *ownership*; and includes a *road*.

**Owner** In relation to land and any *buildings* on the land,—

- (a) means the person who—
  - (i) is entitled to the rack rent from the land; or
  - (ii) would be so entitled if the land were let to a tenant at a rack rent; and

(b)includes—

(i) the *owner* of the fee simple of the land; and

Amend 3

Amend 2

Dec 2013

(ii) for the purposes of Building Act sections 32, 44, 92, 96, 97, and 176(c), any person who has agreed in writing, whether conditionally or unconditionally, to purchase the land or any leasehold estate or interest in the land, or to take a lease of the land, and who is bound by the agreement because the agreement is still in force.

**Penetration** A building element passing through an opening in a fire separation.

## Comment:

A *penetration* may include, but is not limited to: pipes, cables, ducts, hoses, drains, cable trays, ropes, data outlets, power outlets, hatches, glazing, structural bracing etc.

**People with disabilities** People whose ability to use *buildings* is affected by mental, physical, hearing or sight impairment.

**Place of safety** Place of safety means either—

(a) a safe place; or

- (b) a place that is inside a *building* and meets the following requirements:
  - (i) the place is constructed with fire separations that have fire resistance sufficient to withstand burnout at the point of the fire source; and
  - (ii) the place is in a building that is protected by an automatic fire sprinkler system that complies with NZS 4541 or NZS 4515 as appropriate to the building's use; and
  - (iii) the place is designed to accommodate the intended number of persons; and
  - (iv)the place is provided with sufficient means of escape to enable the intended number of persons to escape to a *safe* place that is outside a *building*.

**Primary element** A *building element* providing the basic loadbearing capacity to the structure, and which if affected by *fire* may initiate instability or premature structural collapse.

# Comment:

Suspended floors in multi-storey buildings are primary elements.

**Property rating** The *fire resistance rating* to be applied to elements of *construction* that allows for protection of *other property*.

**Protected shaft** A space, other than a *safe* path, enclosed by fire separations or external walls used to house building services, lifts, or conveyors which pass from one firecell to another.

**Railway line** has the meaning ascribed to it by section 4 of the Railways Act 2005.



Relevant boundary Relevant boundary means the boundary of an allotment that is other property in relation to the building in question and from which is measured the separation between the building and that other property; and for the external wall of any building, the relevant boundary is the nearest of—

- (a) a boundary of a freehold allotment, except that if the other property is a road, railway line, or public open space, the relevant boundary is the boundary on the far side of that other property; or
- (b) a boundary of a cross-lease or a company lease or a licence, except that if the other property is open space to which the lessee or licensee of the building in question has an exclusive right of access and occupation or to which 2 or more occupiers of the building in question have rights of access and occupation, the relevant boundary is the boundary on the far side of that other property; or
- (c) a boundary shown on a unit plan (but excluding a boundary between a principal unit and its accessory unit), except that if the other property is open space and is common property, the relevant boundary is the boundary on the far side of that other property.

#### Comment:

- Where an easement, such as a right of way, occurs within an allotment, the relevant boundary shall remain the same as if the easement did not exist.
- Boundaries within a cross-lease or company lease or licence are shown on a survey plan. In some cases the boundary is the external wall or roof of a building.
- The unit title boundaries of principal units, accessory units, and common property are shown in the unit plan. A boundary is frequently an internal or external wall, an upper floor, or the roof of a building.
- 4. A wall along a boundary between two allotments is called a "party wall" when the owners of the allotments each have legal rights in respect of that wall registered by way of easements on one or both titles. An internal wall between cross-leases, company leases, or unit titles, or between one of them and common property, is not generally called a party wall but in that case also the lessees, unit title holders, or corporate body concerned each have legal rights in respect of that wall. Such a wall separates areas which are other property in relation to each other, but the wall itself is part of each property. The fire protection consequence of that legal concept is that such a wall can be regarded as a *fire separation* providing protection against horizontal fire spread in each direction. In other words, that wall may provide the appropriate FRR instead of each property having its own wall of that FRR

**Risk group** The classification of a *building* or *firecells* within a *building* according to the use to which it is intended to be put.

**Road** This term has the meaning ascribed to it by section 315 of the Local Government Act 1974 and includes a public place and also includes a motorway.

**Safe path** That part of an *exitway* which is protected from the effects of *fire* by *fire* separations, external walls, or by distance when exposed to open air.



# Part 1: General

#### **CONTENTS**

- 1.1 Introduction and scope
- 1.2 Using this Acceptable Solution
- 1.3 Alterations and changes of use to buildings
- 1.4 Calculating occupant loads

#### 1.1 Introduction and scope

This Acceptable Solution can be used for establishing compliance with NZBC C1 to C6 Protection from Fire. It is one of a suite of Acceptable Solutions C/AS1 to C/AS7, each of them corresponding to a *risk group* (summarised in Table 1.1 and defined in Paragraph 1.1.1).

If the uses of a *building*, or part of a *building*, cover more than one *risk group*, one or more of these Acceptable Solutions may need to be followed to demonstrate compliance. Paragraph 1.2 explains how to determine the relevant *risk groups* for the *building* activities.

Notes shown under 'Comment', occurring throughout this document, are for guidance purposes only and do not form part of this Acceptable Solution. Words in *italic* are defined at the front of this document. For ease of use, paragraphs, tables and figures containing similar information are allocated the same reference numbers in each of the Acceptable Solutions. If there is no corresponding information in a particular Acceptable Solution, the numbering is preserved by the notation:

- 1)"THIS PARAGRAPH DELIBERATELY LEFT BLANK"
- 2) "This table not required for this Acceptable Solution"
- 3) Figures are omitted without notification.

Appendices to this Acceptable Solution are part of and have equal status to this Acceptable Solution.

## Comment:

It is recommended that the commentary document for Acceptable Solutions C/AS1 to C/AS7 be read in conjunction with this Acceptable Solution.



| Table 1.1 | Risk groups and Acceptable Solutions                   |            |  |  |  |
|-----------|--|------------|--|--|--|
|           | Acceptable Solution                                    | Risk group | Applies to   |  |  |
| C/AS1     | Buildings with sleeping (residential) and outbuildings | SH         | Houses, townhouses and small <i>multi-unit dwellings</i> Outbuildings  |  |  |
| C/AS2     | Sleeping (non institutional)                           | SM         | Permanent accommodation eg, apartments  Transient accommodation eg, hotels, motels, hostels, backpackers, refuge shelters  Education accommodation   |  |  |
| C/AS3     | Care or detention                                      | SI         | Institutions, hospitals (excluding special care facilities), rest homes, residential care, care in the community houses and homes, medical day treatment (using sedation), detention facilities (excluding prisons)  |  |  |
| C/AS4     | Public access and educational facilities               | CA         | Crowds, halls, recreation centres, public libraries (<2.4 m storage height), cinemas, shops, personal services (eg, dentists and doctors except as included above, beautician and hairdressing salons), schools, restaurants and cafes, early childhood centres  |  |  |
| C/AS5     | Business, commercial and low level storage             | WB         | Offices (including professional services such as law and accountancy practices), laboratories, workshops, manufacturing (excluding <i>foamed plastics</i> ), factories, processing, temperature controlled storage (capable of <3.0 m storage height other than some limited areas in processing areas) and other storage <i>buildings</i> capable of <5.0 m storage height (except some limited areas <8.0 m to the apex), light aircraft hangars |  |  |
| C/AS6     | High level storage and other high risks                | WS         | Warehouses (capable of $\geq$ 5.0 m storage height other than some limited areas, see C/AS5), temperature controlled storage (capable of $\geq$ 3.0 m storage height other than some limited areas, see C/AS5), trading and bulk retail ( $\geq$ 3.0 m storage height)   |  |  |
| C/AS7     | Vehicle storage and parking                            | VP         | Vehicle parking – within a building or a separate building   |  |  |

#### Comment:

Designing a building to provide fire safety involves decisions on both the construction materials and layout needed to reduce the risk to an acceptable level. The risk is assessed according to: the number and mobility of the occupants (occupant load and risk group of the building); the activities undertaken within the building; and the nature of the building materials and contents. This assessment allows each building activity to be categorised in a risk group, which is the basis for determining fire safety features.

#### Scope

- **1.1.1** The scope of this Acceptable Solution is restricted to risk group WB. This covers buildings, or parts of buildings, where people work. These include the following, provided they are no more than 20 storeys high (from ground level):
- a) Offices (including professional services such as law and accountancy practices)

- b) Industrial buildings such as factories, processing and manufacturing plants (excluding foamed plastics). May include temperature controlled storage up to a maximum area of 500 m<sup>2</sup> with a maximum capable of storage height of 5.0 m.
- c) Buildings or parts of buildings capable of less than 5.0 m storage height
- ca) Warehouses and storage buildings capable of storage of 5.0 m or greater but with a height to apex of less than 8.0 m and building floor area of less than 4200 m<sup>2</sup>

Amend 3

Amend 2

- d) Temperature controlled storage capable of less than 3.0 m high storage height
- e) Laboratories
- f) Light aircraft hangars,
- g) Normally unoccupied buildings such as buildings containing plant or fixed machinery only, and



Amend 3 Jul 2014 h) Spray painting operations, whether or not within a spray booth.

# Outside the scope of this Acceptable Solution

**1.1.2** Buildings or parts of buildings in risk groups other than WB are outside the scope of this Acceptable Solution. Refer to Table 1.1 and use the corresponding Acceptable Solution instead.

Buildings with complex features are outside the scope of this Acceptable Solution and also of Acceptable Solutions C/AS1 to C/AS7 corresponding to other *risk groups*. Verification Method C/VM2 shall be used instead. Complex features include:

- a) Atriums
- b) Intermediate floors, other than limited area intermediate floors
- c) Storage *buildings* that are capable of a storage height of ≥5.0 m, and
- d) Buildings more than 20 storeys high.

Buildings that require specific fire engineering design (ie, those requiring design calculations and modelling) also fall outside the scope of the Acceptable Solutions. If the Acceptable Solution cannot be followed in full, use Verification Method C/VM2 to demonstrate compliance.

**1.1.3** This Acceptable Solution allows for an 'all out' evacuation strategy only and does not provide features that would allow delayed evacuation strategies.

Amend 3 Jul 2014

**1.1.4** THIS PARAGRAPH DELIBERATELY LEFT BLANK

# Hazardous substances not covered by this Acceptable Solution

**1.1.5** This Acceptable Solution does not provide for any use, storage or processing of *hazardous substances*. Compliance with NZBC F3 and the Hazardous Substances and New Organisms Act 1996 shall be ensured where applicable in addition to the requirements of this Acceptable Solution.

#### 1.2 Using this Acceptable Solution

**1.2.1** The process for using this Acceptable Solution shall be as follows.

# Step 1: Determine which Acceptable Solutions apply

- a) Determine the *risk group* for each of the activities carried out in the *building* (refer to Table 1.1 and to Paragraph 1.1.1 of this and the other Acceptable Solutions). If the activity is not listed explicitly, choose the nearest suitable *risk group*.
- b) If there is more than one *risk group* for a *firecell*, determine its primary *risk group* (see Paragraph 1.2.2: this is the one with the most onerous *fire* safety requirements).
- c) Apply this Acceptable Solution for any *firecell* in *risk group* WB by following steps 2 and 3.
- d) Then apply the relevant Acceptable Solutions for *firecells* with any other *risk aroups* in the *building*.

#### Comment:

Firecells: The Acceptable Solutions use the concept of *firecells* to divide *buildings* into compartments. Each *firecell* can be considered individually in the first instance and subsequently the *fire* safety requirements for the whole *building* can be developed, for example when considering a multi-storey *building* that has different activities on a number of floors, or even has different activities/uses on the same floor.

Future flexibility: A building is very likely to undergo one or more changes of use over its lifetime. Even under the same use, floor layout and furnishing will alter to accommodate changes in technology and occupant practices. Therefore, at the time of initial construction, owners should consider the advantages of providing for fire safety systems to suit alternative occupancies as these systems could be difficult or excessively expensive to install at a later date.

For Paragraph 1.2.1 Step 1 b), the most onerous *fire* safety requirements usually occur in Part 2: Firecells, fire safety systems and fire resistance ratings of each Acceptable Solution. *Buildings* or parts of *buildings* with sleeping occupancies generally have the most onerous requirements.



# Step 2: Determine the parameters for risk group WB

- a) Establish the relevant *building* measurements (these will include *building height*, floor plans, wall openings and distances to *relevant boundaries*).
- b) Work out the *occupant loads* for the relevant *building* spaces (refer to Paragraph 1.4).

#### Comment:

Applying the Acceptable Solution depends largely on the basic *building* measurements as above. Therefore, this should be determined as accurately as possible before using this document.

# Step 3: Satisfy the fire safety requirements

Satisfy the *fire* safety requirements of this Acceptable Solution (refer to Parts 2-7), based on the *occupant loads* and on the *building's* dimensions and features where required.

## Primary risk groups

**1.2.2** If a *building* contains a number of different activities which individually may be categorised in different *risk groups*, the *risk group* designated for a particular *firecell* within a *building* shall be that of the primary *risk group*. The primary *risk group* shall be that one within the *firecell* that has the most onerous *fire* safety requirements.

**1.2.3** Depending on the particular *building* and the uses or activities within that *building*, there may be several primary *risk groups*, with one or more on each floor.

#### Comment:

For example, levels of a multi-storey *building* may be categorised in different *risk groups* such as:

Basement carparks VP
Shopping floors CA
Office floors WB

Domestic accommodation SM

A single floor may also contain several *risk groups* such as:

Offices WB
Shops CA
Cafeteria CA

# 1.3 Alterations and changes of use to buildings

If this Acceptable Solution is the basis of compliance of *building work* relating to an *alteration*, addition or change of use of an existing *building*, the *building work* shall comply fully with this Acceptable Solution.

Errata 1 Amend 2

Amend 2 Dec 2013

#### Comment:

Sections 112 and 115 of the Building Act require the means of escape from fire of an existing building being altered, or the use being changed, to comply as nearly as is reasonably practicable with the Building Code.

Parts 1, 2, 3, and 4 of this Acceptable Solution may be used for an assessment of the *means of escape from fire* of an existing *building* that is being altered, to meet the requirements of section 112 of the *Building Act*.

Parts 1, 2, 3, and 4 of this Acceptable Solution may be used for an assessment of the *means of escape from fire*, and Part 5 for the assessment of *fire* rating performance, where an existing *building* is undergoing a change of use, to meet the requirements of section 115 of the Building Act.

The extent of assessment of the *means of escape* from fire of an existing building should follow the guidelines issued by MBIE "Requesting information about means of escape from fire for existing buildings". This considers a number of risk factors including:

- a) Age of the building
- b) Importance level of the building
- c) Extent of the alteration.

An existing *building* with a high *risk score* from the guidelines should be assessed against all of the *building systems* and features specified in Parts 1, 2, 3 and 4 of this Acceptable Solution, or alternatively be assessed using Verification Method C/VM2.

Sections 112 and 115 of the *Building Act* require the existing *building* to comply with other parts of the Building Code to at least the same extent as before the *alteration* or addition.

Amend 2 Dec 2013

Amend 3 Jul 2014



| Table 1.2 Occupant densities for risk group WB |                                 |
|--|---------------------------------|
| Activity                                       | Occupant density<br>(m²/person) |
| Aircraft hangars                               | 50                              |
| Bulk storage including racks and shelves       | 100                             |
| Call centres                                   | 7                               |
| Commercial laboratories, laundries             | 10                              |
| Computer server rooms                          | 25                              |
| Heavy industry                                 | 30                              |
| Interview rooms                                | 5                               |
| Commercial kitchens                            | 10                              |
| Manufacturing and process areas                | 10                              |
| Meeting rooms                                  | 2.5                             |
| Offices  | 10                              |
|  |                                 |
| Reception areas                                | 10                              |
| Workrooms, workshops                           | 5                               |
| Staffrooms and lunchrooms                      | 5                               |
| Boiler rooms, plant rooms                      | 30                              |
| Parking buildings, garages                     | 50                              |

Errata 1 Feb 2013

# Part 2: Firecells, fire safety systems and fire resistance ratings

#### **CONTENTS**

- 2.1 Provision of firecells
- 2.2 Fire safety systems
- 2.3 Fire resistance ratings

#### 2.1 Provision of firecells

#### Firecell floor area limits

- **2.1.1.** When less than 15 m from a *relevant* boundary, the floor area of an unsprinklered *firecell* shall not exceed 5000 m<sup>2</sup>.
- **2.1.2.** If a *firecell* is 15 m or more from a *relevant boundary* or it is sprinkler protected, except when *risk groups* require subdivision or other area limitations are imposed by this Acceptable Solution, the *firecell* floor area may be unlimited.

## Risk group CA

**2.1.3.** Where *risk group* CA is a support activity in *risk group* WB with a maximum occupant load of 100, such as a conference room used occasionally by people in an office complex, the space may be included in this *risk group*.

#### 2.2 Fire safety systems

**2.2.1** The *fire safety systems* for *firecells* required for this risk group shall be as follows. *Fire safety system* types shall be as defined in Table 2.1. If automatic heat or smoke detection systems are provided in addition to the requirements of this paragraph, a direct connection to the Fire Service is not required.

Amend 3

# For <100 people, <3.0 m storage height and ≤4 m escape height:

- a) Type 2 alarm system. A direct connection to the Fire Service is not required where a phone is available at all times for 111 calls. This system is not required where the escape routes serve no more than 50 people and:
  - i) the *building* is a single level *building*, and
  - ii) if the *building* is used for storage, the storage height is less than 3.0 m, and
- b) Type 18 building fire hydrant system, unless the Fire Service hose run distance from Fire Service vehicular access to any point on any floor is less than 75 m.



| Table 2.0          | Alarm types for various occupant loads, storage heights and escape heights |                           |  |   |   |                      |
|--------------------|--|---------------------------|--|---|---|----------------------|
| Occupant load      |  | Capable of storage height | Apex<br>height                                 | Escape height (m)                                   |   |                      |
|                    |  |                           |  | ≤ 4.0   | 4.0 to 25   | > 25                 |
| < 100 people       |  | No storage<br>or <3       | N/A  | Type 2 <sup>2,4, 5</sup><br>Type 18 <sup>1</sup>    |   |                      |
|                    |  |                           | N/A  | Type 3 <sup>4</sup> Type 18 <sup>1</sup>            | Type 4 <sup>2, 3</sup> Type 7 Type 9 Type 9 Type 18 <sup>1</sup> Type 18 <sup>1</sup> |                      |
|                    |  | >5                        | ≤ 8 and<br>floor area<br>< 4200 m <sup>2</sup> | Type 3 <sup>4</sup> Type 18 <sup>1</sup>            |   |                      |
| 100 to 1000 people |  | No storage                | N/A  | Type 4 <sup>2, 3</sup> Type 9  Type 18 <sup>1</sup> |   | Type 18 <sup>1</sup> |
|                    |  | 3 to 5                    | N/A  |   |   |                      |
|                    |  | >5                        | ≤ 8 and<br>floor area<br>< 4200 m <sup>2</sup> | Type 3 <sup>4</sup> Type 18 <sup>1</sup>            |   |                      |
| > 1000 people      |  | N/A                       | N/A  |   | Type 7<br>Type 9<br>Type 18 <sup>1</sup>  |                      |

## Notes

- 1. See Paragraph 2.2.1 for exceptions where not required.
- 2. See Paragraph 2.2.1 for circumstances that Type 3 or Type 6 may be substituted.
- 3. See Paragraph 2.2.1 for conditions where Type 6 may be installed.
- 4. Direct connection to the Fire Service is not required where a phone is available at all times.
- $5. \ \ \, \text{See Paragraph 2.2.1 for circumstances where this system is not required.}$
- 6. Where not required each unit to be provided with Type 1.
- 7. See Paragraph 2.2.1 for circumstances where direct connection to Fire Service is not required.
- 8. See Paragraph 2.2.1 for circumstances where direct connection to Fire Service is not required and a Type 3 may be substituted.

Amend 3 Jul 2014 This paragraph deliberately left blank

#### For:

Errata 1 Feb 2013

- Storage height of 3.0 m to 5.0 m and <1000 people and ≤4.0 m escape height, and
- 2. Storage height of >5.0 m and <1000 people and ≤4.0 m escape height and floor area less than 4200 m<sup>2</sup> and height to apex <8.0m:

Amend 3 Jul 2014

- Type 3 alarm system. A direct connection to the Fire Service is not required where a phone is available at all times for 111 calls, and
- b) Type 18 building fire hydrant system, unless the Fire Service hose run distance for Fire Service vehicular access to any point on any floor is less than 75 m.

# For 100 to 1000 people or >4.0 m but ≤25 m escape height:

a) A Type 4 alarm system

A Type 3 with supplementary smoke detection may be substituted if the environment is challenging for smoke detection.

A Type 6 alarm system may be substituted provided:

- i) The *occupant load* is no greater than 500, and
- ii) Each floor is a separate firecell, and
- iii) any small *intermediate floors* comply with Paragraph 4.13.5, and
- iv) There are no sleeping *firecells* elsewhere in the *building*.

A direct connection to the Fire Service is not required where a phone is available at all times for 111 calls, and

b) Type 9 smoke control in air handling systems, and

Amend 3

Amend 2 Dec 2013

c) Type 18 building fire hydrant system in all cases where the height from the Fire Service attendance point to any floor is greater than 15.0 m. Otherwise, a Type 18 system is required unless the Fire Service hose run distance from Fire Service vehicular access to any point on any floor is less than 75 m.

# For >1000 people or >25 m escape height:

- a) Type 7 alarm system, and
- b) Type 9 smoke control in air handling systems, and
- c) Type 18 building fire hydrant system in all cases where the height from the Fire Service attendance point to any floor is greater than 15.0 m. Otherwise, a Type 18 system is required unless the Fire Service hose run distance from Fire Service vehicular access to any point on any floor is less than 75 m.

Amend 3 Jul 2014

- **2.2.2** THIS PARAGRAPH DELIBERATELY LEFT BLANK.
- 2.2.3 If any firecell in a building requires a manual or automatic fire alarm or sprinkler system, that system shall be provided in all other firecells throughout the building (refer to Figure 2.1). As a Type 5 system (refer to Table 2.1) provides for non-latching smoke detection with heat detection back-up in sleeping spaces, other (non-sleeping) firecells shall be protected with standard automatic smoke detection. Where sleeping spaces are provided in the other firecells they shall be protected with a Type 5 system where a Type 4 is being extended. Smoke detection shall not be extended into risk group VP: heat detection shall be provided instead. If risk group VP is sprinkler protected as required by C/AS7 and the VP risk is fire separated from the rest of the building with fire rated separations designed to the property rating, the sprinkler system need not

Errata 1 Feb 2013

## More than one risk group on a floor

**2.2.4** If there is more than one *risk group* on one floor level, the *fire* safety requirements will depend on whether the *risk groups* occupy the same *firecell*, or whether the floor is divided by *fire separations* into different *firecells*.

be extended through the rest of the building.

## Comment:

Refer to Paragraphs 2.2.1 to 2.2.3 for the requirements for individual *firecells* in this *risk group*.



- **2.2.5** Where *fire separations* are not needed between different *risk groups* on the same floor level, the *fire safety systems* adopted for the whole floor level shall be those of the primary *risk group* (as defined in Paragraph 1.2.2).
- **2.2.6** The *fire safety systems* required by Paragraph 2.2.3 shall be interconnected to alert all occupants of that floor level in the event of *fire*.

#### Comment:

Refer to Paragraphs 2.2.7 and 2.2.8 for the requirements for other floor levels in the *building*.

## Other floors in a building

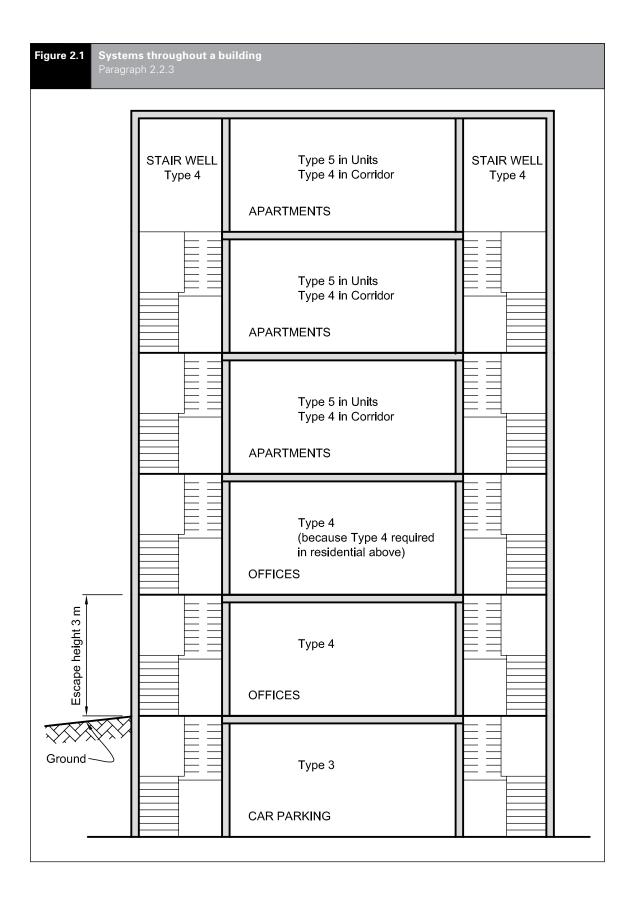
- **2.2.7** The alarm systems required in a building shall be interconnected to alert all building occupants in the event of fire, except:
- a) In areas that have the local smoke component of a Type 5 system.
- b) DELIBERATELY LEFT BLANK

# Same risk group on different floors

- **2.2.8** Where *firecells* containing the same *risk group* occur at different levels in the same *building*, the *fire safety systems* for the *firecell* having the most onerous requirements shall be applied to all *firecells* in that *risk group*.
- **2.2.9** THIS PARAGRAPH DELIBERATELY LEFT BLANK
- **2.2.10**THIS PARAGRAPH DELIBERATELY LEFT BLANK

| Table 2.1 Fire safety systems specified in this Acceptable Solution |  |                                     |  |  |  |  |
|---|--|-------------------------------------|--|--|--|--|
| Type of system  | System description   | Relevant Standards for installation |  |  |  |  |
| 2   | Alarm system with manual call points   | NZS 4512                            |  |  |  |  |
| 3   | Heat detection system with manual call points                                | NZS 4512                            |  |  |  |  |
| 4   | Smoke detection and alarm system with manual call points                     | NZS 4512                            |  |  |  |  |
| 5   | Enhanced smoke detection and alarm system with manual call points            | NZS 4512                            |  |  |  |  |
| 6   | Automatic fire sprinkler system  | NZS 4541                            |  |  |  |  |
| 7   | Automatic <i>fire</i> sprinkler system with smoke detection and alarm system | NZS 4541, NZS 4512                  |  |  |  |  |
| 9   | Smoke control in air handling system   | AS/NZS 1668.1                       |  |  |  |  |
| 18  | Building fire hydrant system   | NZS 4510                            |  |  |  |  |

Amend 2 Dec 2013



#### 2.3 Fire resistance ratings

#### **FRR values**

**2.3.1** Unless explicitly stated otherwise in this Acceptable Solution, the *fire resistance ratings* (*FRRs*) that apply for this *risk group* shall be as follows:

Life rating = 60 minutes. This applies to fire rating requirements in Part 3: Means of escape and Part 4: Control of internal fire and smoke spread.

Property rating = 120 minutes. This applies to fire rating requirements in Part 5: Control of external fire spread except that where the storage height is greater than 3.0 m and the building is closer than 15 m to any relevant boundary the rating shall be 180 minutes.

#### Comment:

Amend 2

Dec 2013

Throughout this Acceptable Solution, minimum *FRRs* are specified for particular situations. It is therefore essential to check for specific requirements.

Structural elements in a single storey *building* need not be *fire* rated if *FRR*s are not required for any other reason.

**2.3.2** If a *fire* sprinkler system is provided, the *FRRs* for *risk group* WB shall be:

Life rating = 30 minutes, and

Property rating = 60 minutes, except that where the storage height is greater than 3.0 m and the *building* is closer than 15 m to any relevant boundary, the rating shall be 90 minutes.

**2.3.3** If there is more than one *risk group* on one floor in the *building*, the highest required *FRR* shall be applied to common spaces and shared *escape routes* for that floor level.

#### **General requirements for FRRs**

- **2.3.4** FRRs shall apply to the sides of *primary* and *secondary elements* which are exposed to *fire*.
- **2.3.5** When different *FRRs* apply on each side of a *fire separation*, being a wall, the higher rating shall apply to both sides.
- **2.3.6** Floors shall have an *FRR* for exposure from the underside.
- **2.3.7** The *FRR* of a *primary element* integral with a *fire separation* shall be no less than that of the *fire separation*.

- **2.3.8** Except as required by Paragraph 4.3.3, areas of *external wall* not permitted to be *unprotected areas* shall be rated for *fire* exposure from within a *firecell*.
- **2.3.9** Areas of *external wall* not permitted to be *unprotected areas* shall be rated for *fire* exposure from both sides equally where:
- a) Walls are within 1.0 m of the *relevant* boundary, or
- b) The building height is more than 10 m.
- c) DELIBERATELY LEFT BLANK
- **2.3.10** Building elements shall have an FRR of no less than that of any building element to which they provide support within the firecell or in any adjacent firecell
- **2.3.11** Structural framing members connected to *building elements* with an *FRR* shall be rated at no less than the elements to which they are connected, or alternatively their connections and supports shall be designed so that their collapse during *fire* will not cause collapse of the *fire* rated elements.

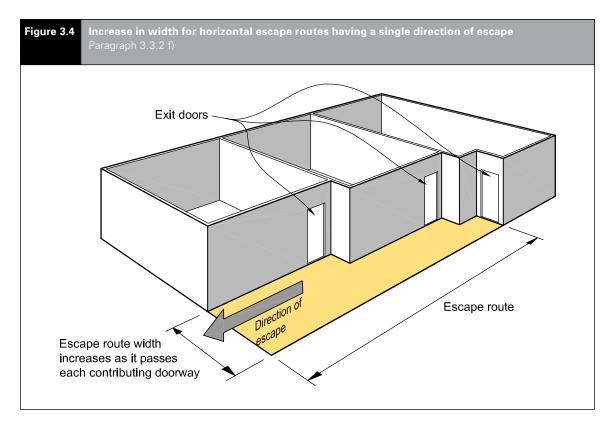
#### Applying insulation component in FRR

- **2.3.12** *Insulation* ratings shall apply to:
- a) All *fire separations*, except as noted in Paragraph 2.3.13, and
- b) Parts of external walls which are not permitted to be unprotected areas, and
- c) Parts of external walls which are within 2.0 m of an external exitway where it is a single means of escape from fire (see Paragraph 3.11.2).
- **2.3.13** *Insulation* ratings are not required to apply to:
- a) Glazing installed in accordance with Paragraph 4.2, or
- b) All elements where sprinklers are installed throughout the *building* in accordance with either NZS 4541 or NZS 4515 as appropriate, or
- c) *Fire stops* in accordance with Paragraph 4.4.5, or
- d) Fire dampers and damper blades in accordance with Paragraph 4.16.12, or
- e) Fire resisting glazing in accordance with Paragraph 5.4.3.

Jul 2014

Amend 2 Dec 2013





- g) Horizontal escape route with two directions of escape: this shall have sufficient width for the full length of the route to allow for the occupant load from all contributing occupied spaces. However, this shall not apply if the requirements of Paragraph 3.7.13 e) are met for escape through adjacent firecells.
- h) **Intermediate floors**: for *firecells* containing an *intermediate floor*, both the vertical and horizontal parts of the *open path escape route* shall be wide enough to take the full *occupant load* from all contributing *occupied spaces*.
- i) Vertical safe paths widths: Vertical safe paths shall have minimum widths at any point determined only by the largest total occupant load passing that point in the direction of escape from:
  - i) any single level (where not part of an intermediate floor firecell).
  - ii) all levels in a *firecell* where it spans more than one level (i.e. *intermediate floors*).

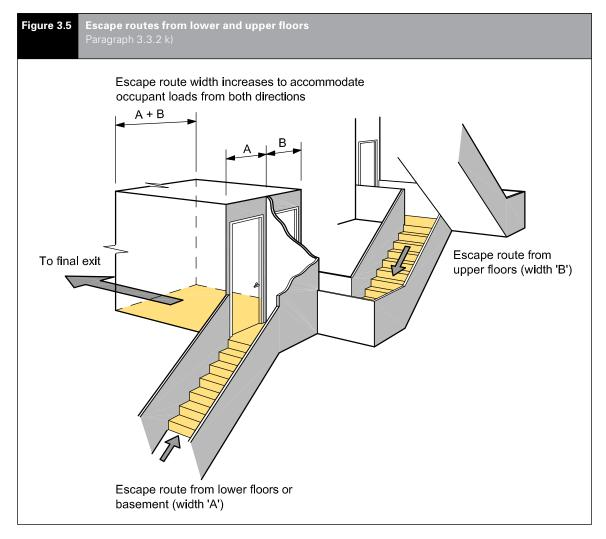
#### Comment:

- A stair may have more than one firecell entering it at any level. Here the combined occupancy entering the stair from all firecells should be used.
- In vertical safe paths it is not necessary to provide for cumulative occupant load as the escape route passes each floor level provided those floor levels are separate firecells.

Amend 3 Jul 2014

- j) DELIBERATELY LEFT BLANK
- k) Basements: if an escape route from upper floors is joined at the level of a final exit by an escape route from a basement or lower floors, the escape route width at the point they combine shall be increased to accommodate the occupant loads from both directions (see Figure 3.5).
- Ladders: the width requirements of Paragraph 3.3.2 b) do not apply to ladders where their use is permitted in this Acceptable Solution.
- m) DELIBERATELY LEFT BLANK

Amend 3 Jul 2014



# Handrails and limitations to stairway widths

- **3.3.3** For safe evacuation on stairs, all *stairways* shall have at least one *handrail*. Furthermore:
- a) Stairways in escape routes wider than 1500 mm shall have handrails on both sides, and
- b) Stairways in escape routes wider than 2000 mm (see Figure 3.6) shall also be provided with intermediate handrails which are equally spaced and which provide a width not greater than 1500 mm for each section of the stairway.

#### Comment:

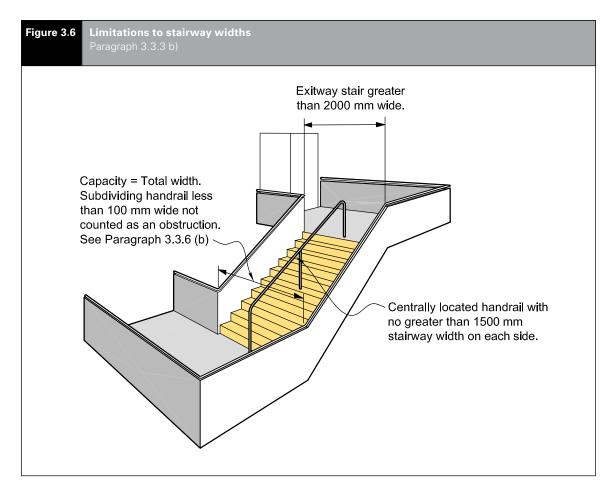
Acceptable Solution D1/AS1 requires all *stairways* to have at least one *handrail*, and also requires *accessible* stairs to have *handrails* on both sides.

**3.3.4** If the *escape height* exceeds 35 m, no more than 1500 mm shall be credited to the width of any *stairway* when calculating *stairway* capacity for an *escape route*.

#### Comment

While the *stairway* may be wider than 1500 mm, this is the maximum width that can be used for calculating *stairway* capacity. You may need to provide additional *exitways* to carry the *occupant load*.





# **Curved and spiral stairs**

**3.3.5** If curved or spiral stairs form part of an escape route, the required width shall be that described as 'walking area' in Acceptable Solution D1/AS1.

#### **Obstructions**

**3.3.6** Except as permitted by Paragraph 3.15.7, *escape routes* shall not be obstructed by access control systems such as revolving or automatic sliding doors, chains, turnstiles, sliding bars, crowd control barriers or similar devices.

The following minor obstructions are acceptable within the width of an *escape* route.

 a) Minor projections complying with the requirements of Acceptable Solution D1/AS1 such as signs, switches, alarm sounders and similar projections.

- b) **Handrails** complying with Acceptable Solution D1/AS1, projecting no more than 100 mm into the width, and *handrails* subdividing wide *stairways* that reduce the width by no more than 100 mm (see Paragraph 3.3.3), and
- c) DELIBERATELY LEFT BLANK
- d) **Door assemblies** which reduce the width of an *exitway* by no more than 125 mm when the door is fully open (see Figure 3.22).

#### Comment:

The 125 mm obstruction allows for projecting parts of the door frame assembly, the thickness of the door when open and similar acceptable obstructions.



#### 3.4 Length of escape routes

- **3.4.1** An escape route may be any length, but:
- a) The lengths of *dead ends* and total *open* paths shall not exceed the distances given in Table 3.2, adjusted as necessary for:
  - i) reductions on *intermediate floors* (see Paragraph 3.4.3), and
  - ii) reductions on stairs and ladders (see Paragraph 3.4.4), and
- b) If the distance to the *final exit* exceeds the allowable length for the total *open path*, the remainder of the *escape route* shall be a *safe path*. (See Paragraph 3.9.7 for *safe path* length restrictions within a single floor level.)

| Table 3.2 Travel dista | le 3.2 Travel distances on escape routes for risk group WB |   |               |               |               |  |  |
|------------------------|--|---|---------------|---------------|---------------|--|--|
|                        | No system and<br>Type 2 system                             | Type 3 system<br>(only where<br>required by<br>Paragraph 2.2.1) | Type 4 system | Type 6 system | Type 7 system |  |  |
| Dead end open path     | 25 m   | 35 m  | 50 m          | 50 m          | 75 m          |  |  |
| Total open path        | 60 m   | 75 m  | 120 m         | 120 m         | 150 m         |  |  |

Errata 1 Feb 2013

detectors to be substituted for smoke detectors, not less than 70% of the *firecell* shall be protected with smoke detectors. Heat detectors cannot be substituted for smoke detectors in *exitways*.

If smoke and heat detection systems are installed in order to extend permissible travel distance in accordance with this

If open path length increases for smoke detectors are being applied, where Acceptable Solution F7/AS1 allows heat

Amend 3 Jul 2014 If smoke and heat detection systems are installed in order to extend permissible travel distance in accordance with this table and are not a requirement of Paragraph 2.2.1 then Fire Service connection is not required.

#### Open paths

- **3.4.2** When determining *open path* lengths, including any *dead end*, the following shall apply:
- a) Start point: the length shall be measured from no more than 1.0 m from the most remote point in a space.
- b) **Multiple risk groups**: the lengths specified in Table 3.2 shall apply to *risk group* WB. When other *risk groups* with different allowable maximum *open path* lengths use the same *open path*, the *risk group* with the shortest maximum length shall apply.
- c) Furniture and fittings: allowance shall be made for the travel distance around obstructions such as furniture, fittings and office equipment located in the open path

- (see Figure 3.7 (a). If the location of such obstructions is not known, the allowable *travel distance* shall be taken as the length plus the width of the space (see Figure 3.7 (b)).
- d) **Multiple escape routes**: if two or more escape routes are required, open path lengths from any point on a floor to no fewer than two exits from the firecell shall not exceed the lengths specified in Table 3.2.
- e) DELIBERATELY LEFT BLANK
- f) **Termination**: an open path ends either at:
  - i) the start of an exitway, or
  - ii) a final exit, or
  - iii) the point where the *escape route* passes into an adjacent *firecell* on the same level (see Paragraph 3.7.13).



#### Special cases of open paths

#### Ramps

**3.7.1** Where stairs are not used, changes in level on an escape route shall be formed as ramps and shall comply with Acceptable Solution D1/AS1.

#### Separate tenancy

- **3.7.2** Open paths shall only pass through spaces containing different tenancies if doors leading to an exitway or final exit can be readily opened by all persons for whom the open path is their escape route.
- **3.7.3** THIS PARAGRAPH DELIBERATELY LEFT BLANK
- 3.7.4 THIS PARAGRAPH DELIBERATELY LEFT BLANK
- **3.7.5** THIS PARAGRAPH DELIBERATELY LEFT BLANK
- **3.7.6** THIS PARAGRAPH DELIBERATELY LEFT BLANK
- **3.7.7** THIS PARAGRAPH DELIBERATELY LEFT BLANK
- 3.7.8 THIS PARAGRAPH DELIBERATELY LEFT BLANK
- 3.7.9 THIS PARAGRAPH DELIBERATELY LEFT BLANK
- 3.7.10 THIS PARAGRAPH DELIBERATELY LEFT BLANK

# Table 3.3: This table is not required for this Acceptable Solution.

- 3.7.11 THIS PARAGRAPH DELIBERATELY LEFT BLANK
- **3.7.12** THIS PARAGRAPH DELIBERATELY LEFT BLANK

## Passing into an adjacent firecell

3.7.13 If an open path passes through a number of *fire separations* it is permitted to continue as the same open path provided the cumulative travel distance does not exceed the permitted distance specified in Table 3.2.

Amend 3 Jul 2014

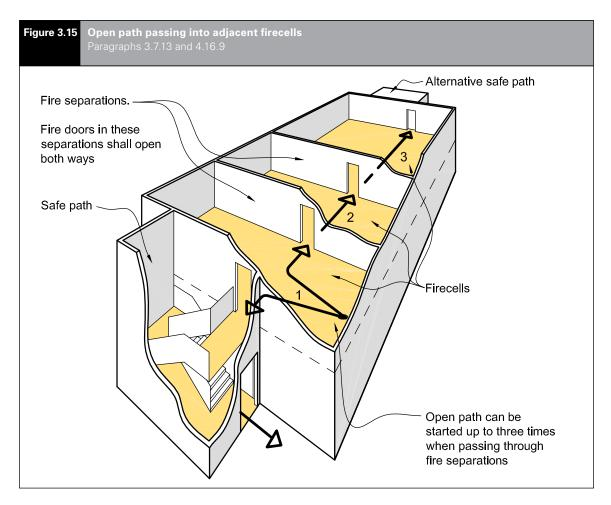
An open path may pass into an adjacent firecell on the same level (see Figure 3.15) and recommence as a new open path provided that:

- a) All firecells on the escape route have no fewer than two directions of escape, separated as required by Paragraph 3.6.2, and
- b) Adjacent firecells into which evacuation may take place have a floor area sufficient to accommodate not only their own occupants, but also the occupants from the adjacent firecell. This shall be calculated on the basis of the occupant load of the two firecells, and
- c) Each firecell has at least one other escape route independent of the route into the adjacent firecell. This other route may be by way of a *final exit* or via a third *firecell* provided that the exit from that third firecell is independent of exits from the other two firecells, and
- d) The escape route does not pass through more than three fire separations before entering an exitway or final exit, and
- e) The escape route width meets the requirements of Paragraph 3.3.2 for the firecell on the escape route that has the greatest occupant load.

#### Comment:

- 1. Open path lengths in each firecell are controlled by the requirements of Paragraph 3.4.2 for that firecell
- 2. Refer to Paragraph 3.15.3 to determine whether doors between firecells need to be hung to swing both ways because escape may be in either direction, and Paragraph 3.15.9 for hold-open device requirements.





#### Escape via an intermediate floor

- **3.7.14** An *open path* may pass from a *firecell* on to an *intermediate floor* and recommence as an *open path* provided that:
- a) Where two or more escape routes are required from that firecell, only one escape route shall be via the intermediate floor, and
- b) The *intermediate floor* is served by at least two *escape routes*, separated as required by Paragraph 3.6.2, and terminating at separate *firecells*, *exitways* or *final exits* at the same level as the *intermediate floor*, and
- c) The *intermediate floor open path* lengths shall not exceed the requirements of Paragraph 3.4.

#### 3.8 Dead ends

## No more than 50 occupants

**3.8.1** A *dead end* shall not serve an *occupant load* greater than 50.

## Ladders

**3.8.2** The *escape route* from a *dead end* may be a ladder complying with Acceptable Solution D1/AS1, if it serves only a support function or provides the same function in support of other *risk groups*, and only if the *occupant load* does not normally exceed four. Ladders are not permitted as *escape routes* in any other circumstances (see also Paragraph 3.4.4).

## Comment:

This provision is principally for cat-walks used intermittently in industrial plants and similar situations.



#### 3.9 Exitways

**3.9.1** Exitways consist of smoke lobbies and safe paths.

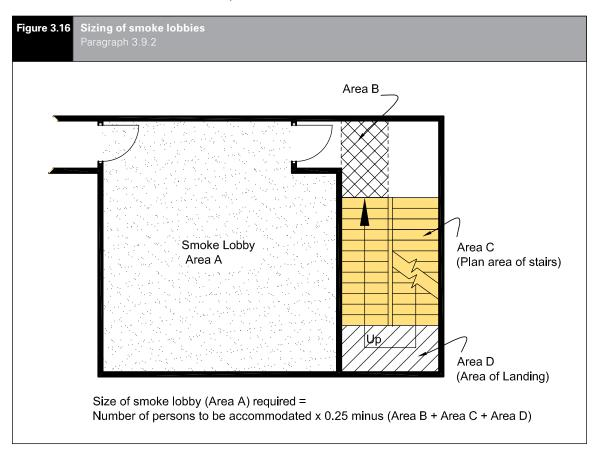
# Smoke lobby floor area

- **3.9.2** If a *smoke lobby* is required preceding a vertical *safe path* (see Paragraph 3.5.1 and Figure 3.16), its floor area shall be calculated for the *occupant load* using that *smoke lobby* by assuming that:
- a) Part of the *occupant load* will be accommodated in the *stairway* vertical *safe path* between the level being considered and the next level in the direction of escape, with the remaining occupants accommodated in the *smoke lobby*, and
- b) The occupant density for calculating the required holding area is 0.25 m<sup>2</sup> per person in the *stairway*. The floor area shall be taken as the area of the first landing plus the plan area of the flights of stairs between the two floor levels plus the areas of any intermediate landings. Additional space shall be provided for door swings.

#### Comment:

This paragraph does not call up a requirement for a smoke lobby, but when they are required by other parts of this Acceptable Solution, this Paragraph states how smoke lobbies are to be sized.

**3.9.3** THIS PARAGRAPH DELIBERATELY LEFT BLANK





#### Safe paths

Amend 3 Jul 2014

- **3.9.4** Other than where Paragraph 3.17.3 applies *escape routes* from *firecells* shall enter directly into an *exitway* or *final exit*.
- **3.9.5** Safe paths shall be separated from each other, and from all spaces by:
- a) Fire separations, or
- b) If they are external to the *building*, by distance or appropriate *construction* (see Paragraph 3.11).
- **3.9.6** THIS PARAGRAPH DELIBERATELY LEFT BLANK

# Safe path length restrictions

**3.9.7** There is no limit on the length of a vertical *safe path*. Horizontal *safe paths* shall be no longer than specified in Table 3.4

# Safe path termination

- **3.9.8** Horizontal *safe paths* shall terminate at any of the following:
- a) The entrance to an internal *stairway* which is a separate *safe path*, or
- b) An external balcony leading to either an open or enclosed *stairway*, or
- c) An opening in an external wall which enters on to a bridge leading to an open or enclosed stairway, or
- d) A final exit.

# Comment:

Long *safe path* corridors may be required to be subdivided by *smoke separations* (see Paragraph 4.12).

A vertical *safe path* may be required to have mid-height *smoke separation* (see Paragraph 4.9.7).

## Safe path separation and glazing

- **3.9.9** The vertical and horizontal portions of internal *safe paths* shall be separated at every floor level by *fire separations* and *fire doors* with smoke control capability.
- **3.9.10** Glazing in *safe paths* shall comply with the requirements of Paragraph 4.2.
- **3.9.11** THIS PARAGRAPH DELIBERATELY LEFT BLANK.

#### 3.10 Control of exitway activities

- **3.10.1** Exitways shall not be used for:
- a) Any storage of goods, solid waste or solid waste containers, or
- b) For entry points to solid waste chutes, or
- c) The location of furniture or other *combustibles*, or
- d) Storage of cloaks or linen, or
- e) A cleaner's cupboard not *fire separated* from the *exitway*, or
- f) The location of an electrical switchboard or similar, or
- g) Any activity (other than as permitted by Paragraph 3.10.2).
- **3.10.2** Some activities are permitted in an *exitway* if:
- a) An alternative *escape route* is available from all *firecells* served by the *safe path* in which the activities occur, and

| Table 3.4 Travel dista | Travel distances on horizontal safe paths |               |               |               |  |  |  |
|------------------------|---|---------------|---------------|---------------|--|--|--|
|                        | No system and<br>Type 2 system            | Type 4 system | Type 6 system | Type 7 system |  |  |  |
| Single direction       | 25 m                                      | 50 m          | 50 m          | 80 m          |  |  |  |
| Two or more directions | 180 m                                     | Unlimited     | Unlimited     | Unlimited     |  |  |  |

If open path length increases for a Type 4 system are being applied, where Acceptable Solution F7/AS1 allows heat detectors to be substituted for smoke detectors, not less than 70% of the *firecell* shall be protected with smoke detectors. It is not permitted to substitute the smoke detection in *exitway*.

If smoke and heat detection systems are installed in order to extend permissible travel distance in accordance with this table and are not a requirement of Paragraph 2.2.1 then Fire Service connection is not required.

Amend 3 Jul 2014



- b) For building occupant loads up to 500, a Type 4 system is installed, and for occupant loads exceeding 500 a Type 7 system is installed. These systems shall be installed in the exitway and connected to alerting devices installed throughout the building, and
- c) The escape route is not impeded by the activity or the occupants involved in that activity, and
- d) Those activities:
  - i) are visible to users of the *exitway*, except in the case of *sanitary fixtures*
  - ii) exist only to provide support functions to the activities of the *risk group* served by the *exitway*
  - iii) occupy a total floor area of not more than 6.0 m<sup>2</sup>.

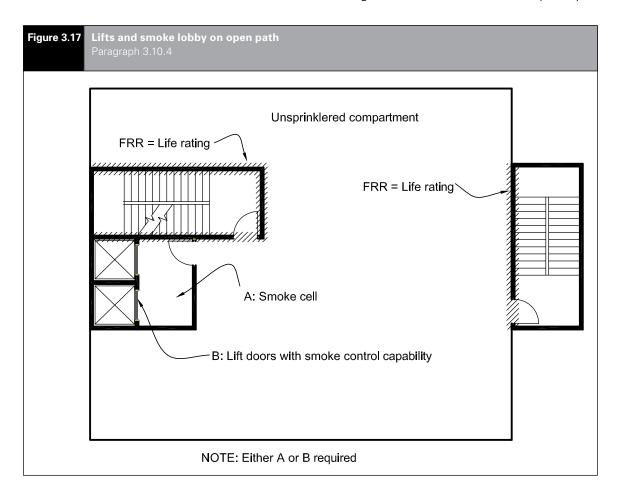
#### Comment:

Amend 3

Permitted activities include but are not limited to a reception counter (but not an associated office) and toilet facilities.

# Lifts

- **3.10.3** A passenger lift, but not a goods lift, may be located in a vertical *safe path* containing a *stairway* provided the following conditions are satisfied:
- a) The lift shaft and all its openings are located entirely within a single *firecell* containing the vertical *safe path*, and
- b) Passenger access into and from the lift takes place entirely within the *safe path*, and
- c) No other activity occurs within the vertical safe path, and
- d) The lift machine room is a separate *firecell*, and the openings for lift ropes through the *fire separation* are as small as practicable, and any *penetrations*, such as for electrical cables, are *fire stopped*. (See Paragraph 4.4 for *fire stopping*.)
- **3.10.4** Lift landings located in *open paths* (see Figure 3.17) shall either be within a *smokecell* separated from all other areas or have lift landing doors with smoke control capability.



Amend 3 Jul 2014 Amend 2 Dec 2013 This requirement does not apply if the *building* is protected with a Type 7 system or the lift shaft has a pressurisation system designed to AS/NZS 1668.1. Lift doors shall be as specified in Paragraphs 4.16.3 and 4.16.11.

**3.10.5** In situations not described in Paragraphs 3.10.3 or 3.10.4 lift landings in unsprinklered *buildings* shall either open into a *smoke lobby* or the lift shaft shall be provided with a pressurisation system designed to AS/NZS 1668.1. Any *smoke lobby* shall not be part of the horizontal *safe path* (i.e. the horizontal *safe path* shall not pass through the *smoke lobby*). See Figure 3.17A.

Amend 3 Jul 2014

#### 3.11 External escape routes

Amend 3 Jul 2014

Amend 3 Jul 2014 **3.11.1** If an *escape route* enters a space exposed to the open air (e.g. an open *stairway*, a balcony, across a roof or a ground level path), it shall meet the requirements of a *safe path* between that point and the *final exit*. *Safe path* separation requirements shall be achieved by providing either distance or *fire* rated construction between the *escape route* and *adjacent firecells*, as specified in Paragraphs 3.11.2 to 3.11.6.

## Comment:

Balconies with one direction of escape comply with the requirements of a *safe path* if the *external wall* beside the balcony has no *unprotected areas* or the balcony is large enough to allow separation by distance from the *external wall* (see Paragraph 3.11.2). Balconies with two directions of escape from all *firecell* exits are also considered to be *safe paths*, even if the adjacent *external wall* has 100% *unprotected area*.

#### Separation by distance

- **3.11.2** Separation by distance shall be achieved by:
- a) If there is only one direction of escape, roofs and *external walls* with no *unprotected areas* closer to an external *escape route* than:
  - i) 2.0 m if unsprinklered (see Figure 3.18), or
  - ii) 1.0 m if all *firecells* passed by the external *escape route* are sprinklered, or

#### Comment:

This provision is to limit heat radiation exposure to occupants who have only one direction of escape. Therefore the limiting distances apply horizontally to both sides of the *escape route*.

- b) Locating the *escape route* so that it diverges from *external walls* (see Paragraph 3.11.5 a)), or
- c) Providing alternative directions of escape from the point where the *escape route* passes through an *external wall* and becomes an external *escape route* (see Paragraph 3.11.5 b)).

# **3.11.3** THIS PARAGRAPH DELIBERATELY LEFT BLANK

- **3.11.4** If the distance separating *external walls* or roofs from an external *dead end escape route* is less than permitted by Paragraph 3.11.2, those walls and roofs shall comply with the *FRR* requirements of Paragraphs 5.3 and 5.7.3 to 5.7.5. Glazing shall comply with Paragraph 4.2.
- **3.11.5** For an *escape route* which passes through an opening in an *external wall*, parts of the *external wall* need not be *fire* rated if:

Amend 3 Jul 2014

- a) The direction of escape to a single *final exit* diverges from the *external wall* at an angle of no less than 45° in plan, or
- b) The directions of escape to alternative *final exits* diverge from each other at an angle of no less than 90° in plan and the *escape routes* subsequently do not both pass the same *firecell* (other than the *firecell* from which they originated).

#### Comment:

See Paragraph 3.11.1 to determine whether *fire* rating of *external wall* is required.

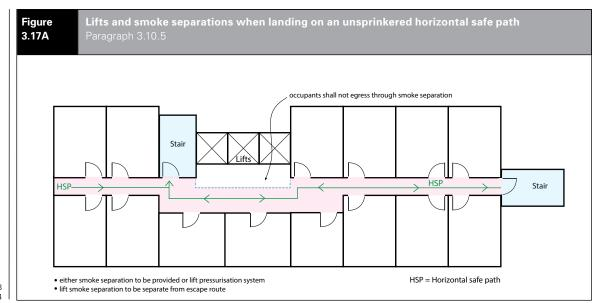
Amend 3 Jul 2014

- c) DELIBERATELY LEFT BLANK
- d) For shopfronts, if the exit is onto the footpath it is not required to be *fire* rated.

#### Comment:

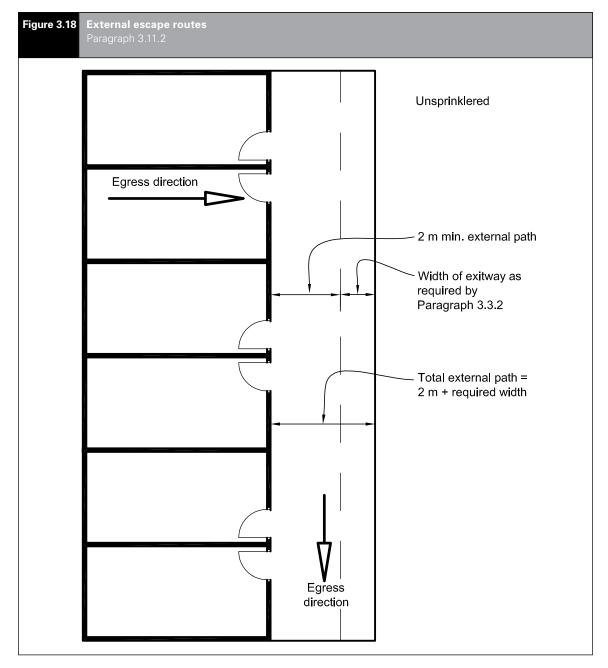
The relaxation of *FRR* requirements does not apply where *fire* rated *construction* is necessary due to the proximity of a *relevant boundary* (see Paragraph 5.3).





Amend 3 Jul 2014 This page deliberately left blank





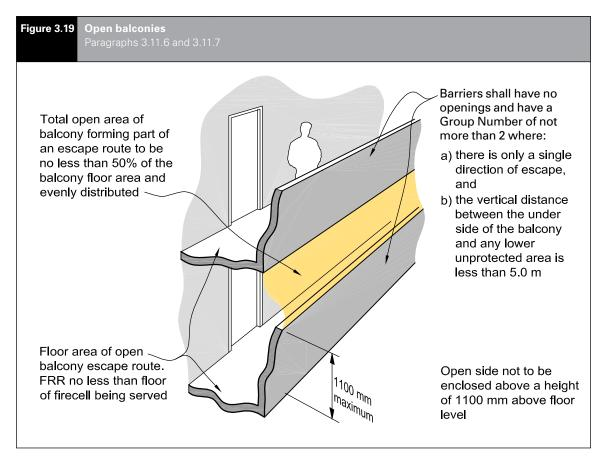
# Separation by fire rated construction

- **3.11.6** Except where the separation distance requirements of Paragraph 3.11.2 are achieved:
- a) External walls and roofs adjacent to external escape routes shall comply with the FRR requirements of Paragraphs 5.3 and 5.7 and shall have no unprotected areas, except that glazing for safe paths complying with Paragraph 4.2 shall be permitted, and
- b) If the escape route is a balcony with a single direction of escape, and the vertical distance between the underside of the balcony and the closest unprotected area in the external wall below is less than 5.0 m (see Figure 3.19), balcony barriers shall:
  - i) have no openings, and
  - ii) be protected with a material having a Group Number of no greater than 2, and

#### Comment:

See Verification Method C/VM2 Appendix A for method of assigning the *Group Number*.





- c) If the vertical separation between the undersides of an external escape route and unprotected areas in the external wall below is less than 5.0 m:
  - i) the floor of an external escape route closer to an external wall than required by Paragraph 3.11.2 shall have an FRR of no less than required by Paragraph 2.3, and

#### Comment:

If the *escape route* is a balcony with two directions of escape, the *external wall* need not be a *fire separation* and the requirements for the floor of the balcony c) i) and the balcony b) do not apply.

- ii) treads and risers of stairs on external escape routes shall either be constructed from a material with a critical radiant flux of no less than 2.2 kW/m² or shall be protected on the underside with a material having a *Group Number* of no greater than 2, and
- d) If the *escape route* comprises external horizontal and internal vertical *safe paths*, a *smoke separation* shall be provided between them.

# Ventilation openings

**3.11.7** The open area of a balcony or bridge shall be no less than 50% of the balcony floor area, and shall be evenly distributed along the open sides and any approach ramp (see Figure 3.19). Where an *escape route* on a balcony is served by an open *stairway*, similar ventilation shall be provided on the *stairway*. Open sides shall not be enclosed above a height of 1100 mm from the floor, except that a fixed open grille may be used if it provides the required free air space.

#### **Barriers**

- **3.11.8** Changes in *exitway* floor level other than in the direction of travel shall have barriers that comply with Acceptable Solution F4/AS1.
- **3.11.9** THIS PARAGRAPH DELIBERATELY LEFT BLANK
- **3.11.10** THIS PARAGRAPH DELIBERATELY LEFT BLANK



#### 3.12 Final exits

#### Final exit separation

**3.12.1** Final exits which open onto the same safe place shall be spaced no closer than 5.0 m centre to centre. This applies to both internal and external exitways.

#### Comment:

This provision allows quick dispersal and reduces the risk of a crowd blocking a *final exit*.

### 3.13 Single escape routes

- **3.13.1** Single *escape routes* shall only be permitted if:
- a) The *open path* length does not exceed the limits specified in Table 3.2, and
- b) The total *occupant load* from all *firecells* on each level served by the *escape route* is no greater than 50, and
- c) DELIBERATELY LEFT BLANK
- d) The escape height is no greater than:
  - i) 10 m if unsprinklered, or
  - ii) 25 m if sprinklered, and
- e) In *buildings* with two or more floors, the vertical *safe path* is preceded by a *smoke lobby* on all floors except the topmost floor (refer to Paragraph 3.9.2 for sizing of the *smoke lobby*), and
- f) There are no more than 2 basement levels below ground and the vertical safe path from the basement levels is preceded by a smoke lobby (see Figure 3.11).
- **3.13.2**THIS PARAGRAPH DELIBERATELY LEFT BLANK
- **3.13.3** THIS PARAGRAPH DELIBERATELY LEFT BLANK
- **3.13.4** THIS PARAGRAPH DELIBERATELY LEFT BLANK
- **3.13.5** THIS PARAGRAPH DELIBERATELY LEFT BLANK
- **3.14** THIS PARAGRAPH DELIBERATELY LEFT BLANK

#### 3.15 Doors subdividing escape routes

#### Door closers and latching

- **3.15.1** Except as permitted by Paragraph 3.15.7 (revolving doors, automatic doors and access control systems), doors on *escape routes* shall satisfy the following requirements:
- a) They shall be hinged or pivoted on one vertical edge only, except that sliding doors may be used where the space, including an exitway, has an occupant load of less than 20. Roller shutter doors or tilt doors shall not be used as escape route width except in an intermittently occupied space where the roller shutter door is the only access route and is open at all times the space is occupied, and
- b) Fire and smoke control doors shall be self-closing, and the self-closing device shall either be:
  - i) active at all times, or
  - ii) activated by releasing a *hold-open device* in response to operation of a smoke detector (see Paragraph 3.15.10), or
  - iii) a self-closer that is activated by operation of a smoke detector but allows the door to swing freely at other times. The smoke detector requirements shall be the same as for a *hold-open device* (see Paragraph 3.15.10), and
- c) If such doors are required to be secure, they shall be fitted with simple fastenings that can be readily operated from the direction approached by people making an escape complying with Paragraph 3.15.14, and
- d) They shall not be fitted with any locking devices unless these comply with Paragraph 3.15.2, and
- e) They shall have door handles which satisfy the requirements of Acceptable Solution D1/AS1 for use by *people with disabilities*, and
- f) They shall be *constructed* to ensure that the forces required to open these doors do not exceed those able to be applied:
  - i) with a single hand to release the latch (where fitted), and



- ii) using two hands to set the door in motion, and
- iii) using a single hand to open the door to the minimum required width.

#### Comment:

These requirements are based on the force requirements of Appendix C C6.1.3.

## Locking devices

- **3.15.2** If the *building* is occupied, locking devices shall:
- a) Be clearly visible, located where such a device would be normally expected and, in the event of *fire*, designed to be easily operated without a key or other security device, and allow the door to open in the normal manner.

If the operation of a locking device is unusual, such as the pressing of a button close to the door, it shall have signage that complies with NZBC F8.3.1, and

#### Comment:

Examples of unacceptable locking or security devices are card access and keypad locks that are not interfaced with the *fire* alarm and detection systems.

- b) Not prevent or override the direct operation of panic fastenings fitted to any door
- c) If they are of an electromechanical type, they shall, in the event of a power failure or door malfunction, either:
  - i) automatically switch to the unlocked (fail-safe) condition, or
  - ii) be readily opened by an alternative method satisfying the requirements of Paragraph 3.15.2 a), and
- d) If the escape height is greater than 25m occupants in the vertical safe path shall be able to re-enter a floor at a maximum interval of 4 floors. Doors required to be unlocked from the safe path side may be unlocked at all times or only when the fire alarm is activated. Doors designated as available for entry shall have signage indicating their status.

Amend 3

#### Comment:

One way of ensuring compliance with Paragraph 3.15.2 is to develop a building management plan.

This Acceptable Solution specifies that the greatest distance between unlocked stair doors is 3 floors. This is to ensure that:

Amend 2 Dec 2013

- a) In multi stair buildings people escaping down a stair are able to move from one stair to another and can continue their escape along an alternative route via a route across a floor if one stair becomes smoke-logged or unusable for any other reason.
- In single stair buildings, people are able move out of the stair and wait for rescue by emergency services within the floor.

Amend 3

The requirement applies to the whole height of the vertical *safe path*, meaning that once required on a *safe path* greater than 25 m, *escape height* floors between 25 m and ground also have to comply. The doors may be locked during normal occupation but must be available upon activation of the fire alarm.

Amend 2 Dec 2013

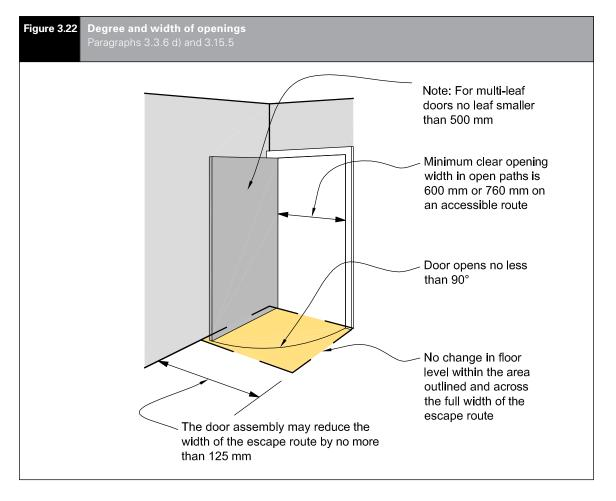
# **Direction of opening**

**3.15.3** Doors on *escape routes* shall be hung to open in the direction of escape. However, this is not required if the number of occupants of spaces with egress using the door is no greater than 50. If escape may be in either direction, doors shall swing both ways. For manual sliding doors, see Paragraph 3.15.1.

**3.15.4** THIS PARAGRAPH LEFT DELIBERATELY BLANK

# Degree and width of opening

- **3.15.5** Doors on *escape routes* (see Figure 3.22) shall satisfy the following requirements:
- a) In open paths, provide an unobstructed opening width of no less than 760 mm and, when multi-leaf, have no single leaf less than 500 mm wide. The minimum door opening width may be reduced to 600 mm if it is not required to be an accessible route. and
- b) Within *exitways* (including entry and *final exit* doors), reduce the minimum *exitway* width required by Paragraph 3.3 by no more than the 125 mm allowed under Paragraph 3.3.6 d) to:



Errata 1 Feb 2013

- i) 725 mm into horizontal safe paths, or
- ii) 875 mm within horizontal *safe paths* and in vertical *safe paths*, and
- c) Open no less than 90°, and
- d) Open onto a floor area which:
  - i) extends for a distance of no less than the arc of the door swing, and
  - ii) is at the same level on both sides of the door for the full width of the escape route, and

#### Comment:

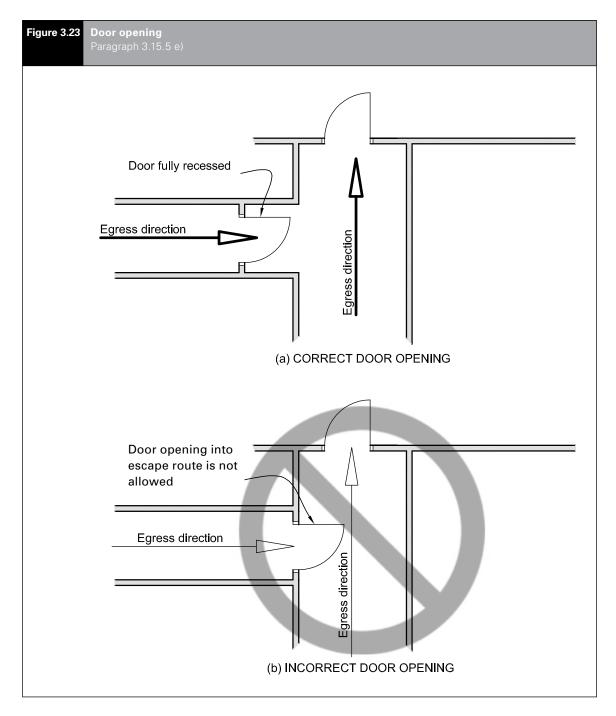
A 20 mm threshold weather-stop is acceptable on external doors (see Acceptable Solution D1/AS1).

e) When opened, not cause the door swing to obstruct the minimum required width of any escape route. For example, doors which open onto a corridor used as an escape route shall not obstruct the minimum required width of that escape route (see Figure 3.23).

## Vision panels

- **3.15.6** Vision panels shall be provided on doors which:
- a) Are hung to swing both ways, or
- b) Lead into, or are within, exitways that swing in the direction of escape, or
- c) Subdivide corridors used as escape routes.





# Revolving doors, automatic doors and access control systems

- 3.15.7 Revolving doors (see Figure 3.24 a)), automatic doors (of all types) and access control systems shall:
- a) Not be allowed across an escape route at any point leading into or within an exitway, but
- b) Be allowed in an open path or at a final exit, provided that in the event of a power failure or malfunction, the doors or access control systems continue to provide a safe means of escape from fire without reducing the required width by:
  - i) automatically opening and remaining open, or



#### 4.13 Floors

- **4.13.1** Floors in *buildings* shall be *fire* separations (see Figure 4.6) except if any of the following conditions are satisfied:
- a) The floor is an *intermediate floor* within a firecell (see Paragraph 4.13.4 for the FRR requirement), or
- b) The floor is the lowest floor above an unoccupied subfloor space, and complies with Paragraph 4.14.1.
- **4.13.2** Floors only need to be rated from the underside (see Figure 4.6). The FRR of a floor shall be that rating applicable to the firecell directly below the floor.

#### Intermediate floors

- 4.13.3 THIS PARAGRAPH DELIBERATELY LEFT BLANK
- **4.13.4** Intermediate floors and stairs used as access and their supporting primary elements within the firecell shall have FRRs of at least 30 minutes.
- **4.13.5** *Intermediate floors* shall satisfy the following conditions:
- a) If there are two or more separate intermediate floors, the levels of those floors above the firecell floor differ by no more than 1.0 m, and
- b) The total combined occupant load on the intermediate floors is not greater than 100,
- c) The total combined area of the intermediate floors is no greater than specified in Paragraph 4.13.6.

Amend 2

Dec 2013

Amend 2

Dec 2013

**4.13.6** For occupancies other than warehouses with storage height over 3.0 m, the total combined area of the intermediate floors within the firecell shall be the lowest of.

a) 20% of the area of the firecell floor, not including the area of the *intermediate floors* if the intermediate floors are enclosed or partitioned or

- b) 40% of the area of the firecell floor, not including the area of the intermediate floors if the intermediate floors:
  - i) are completely open, or
  - ii) if enclosed or partitioned, a Type 4 system is installed, or

#### Comment:

If the provision of the smoke detection system is solely to comply with this requirement, Fire Service connection is not required.

Amend 3

c) The area that allows up to 100 occupants on the intermediate floors based upon the occupant density of the space in accordance with Paragraph 1.4.

Amend 2 Dec 2013

#### Comment:

The smaller (20%) floor area is a concession for spaces used essentially for storage with a low occupant density.

Firecells containing intermediate floors require the same fire safety precautions as single level firecells having the same total occupant load and escape height. Examples of buildings having intermediate floors which could meet these requirements are:

- Factories and warehouses.
- Offices.

As 100 occupants is the maximum occupant load of an intermediate floor (depending on the activity on that floor), the area of that floor cannot exceed that necessary to accommodate 100 persons.

**4.13.7** *Intermediate floors* in warehouses capable of storage at a height of more than 3.0 m shall be limited to an area of 35 m<sup>2</sup>.

# Gantries, walkways and similar structures

**4.13.8** Intermittently occupied structures such as walkways, ladders, flytowers and gantries that are not used by the public are not required to be fire rated provided no more than 10 persons have access concurrently.

#### **Basement floors**

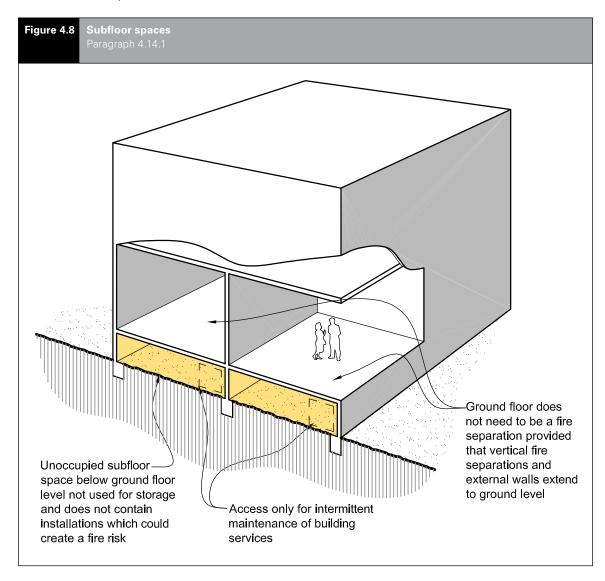
**4.13.9** Basement firecells shall be separated from one another, and from the lowest firecell above ground level, by fire separations having FRRs in accordance with Paragraph 2.3.

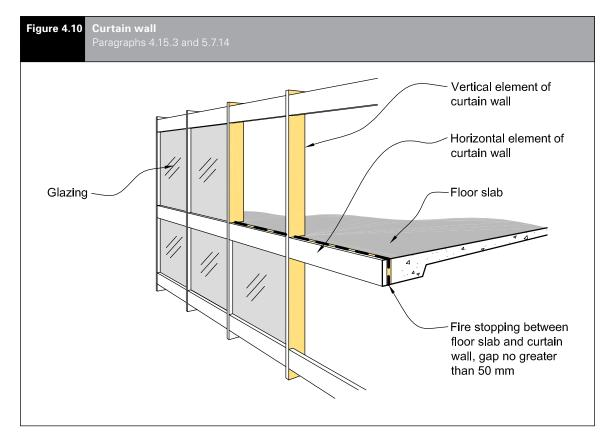


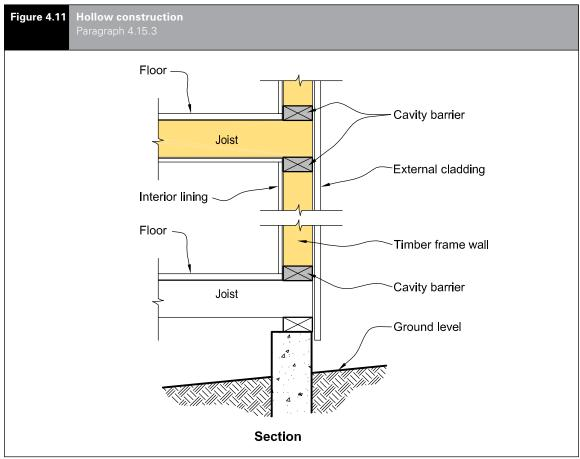
#### 4.14 Subfloor spaces

- 4.14.1 In buildings with an unoccupied subfloor space between the ground and lowest floor (see Figure 4.8), the FRR of that floor shall be in accordance with Paragraph 2.3, except that no FRR is required if the following conditions are satisfied:
- a) Vertical fire separations and external walls extend down to ground level and enclose the space, and
- b) Access is available only for intermittent servicing of plumbing, drainage or other static services, and

c) The space is not used for storage and does not contain any installation such as machinery or heating appliances which could create a fire hazard, except when fire separated from the rest of the subfloor space.







#### **Cavity barrier construction**

- **4.15.5** Cavity barriers shall:
- a) Not reduce the *FRR* required for the element within which they are installed
- b) Where practical, be tightly fitted and mechanically fixed to rigid *construction*, but if this is not possible gaps shall be *fire stopped*, and
- c) Be fixed in a way that avoids impairment of their *fire separation* function as a result of:
  - i) building movement due to subsidence, shrinkage or thermal change, or
  - ii) collapse or failure of their components or fixings, or of abutting materials and any *penetrations* during a *fire*.
- **4.15.6** THIS PARAGRAPH DELIBERATELY LEFT BLANK
- **4.15.7** THIS PARAGRAPH DELIBERATELY LEFT BLANK
- **4.15.8** THIS PARAGRAPH DELIBERATELY LEFT BLANK

Errata 1 Feb 2013

# 4.16 Closures in fire and smoke separations

#### Introduction

**4.16.1** If activities within a *building* require openings in *fire* or *smoke separations* (eg, for the passage of people, goods or services or for light), closures to those openings shall have the *fire* resistance and smoke control performance as follows:

- a) An FRR of -/60/30 sm if unsprinklered (except as permitted by Paragraphs 4.16.11 and 4.16.12) and plant rooms require an FRR of -/90/30 sm, or
- b) An *FRR* of -/30/- sm if sprinklered except plant rooms which shall have an FRR of -/45/- sm.

Amend 2 Dec 2013

Amend 3 Jul 2014

## Comment:

sm indicates that the closure performs as part of a smoke separation. See Paragraph 4.16.2 b) for doors in smoke separations and Paragraph 4.16.10 for access panels.

- **4.16.2** *Doorsets* which are required to be:
- a) Fire doors shall comply with Appendix C C6.1.1
- b) Smoke control doors shall, except as allowed by Paragraph 4.16.3, comply with Appendix C C6.1.2, and
- c) Fire doors with smoke control capability shall comply with both a) and b).

#### Comment:

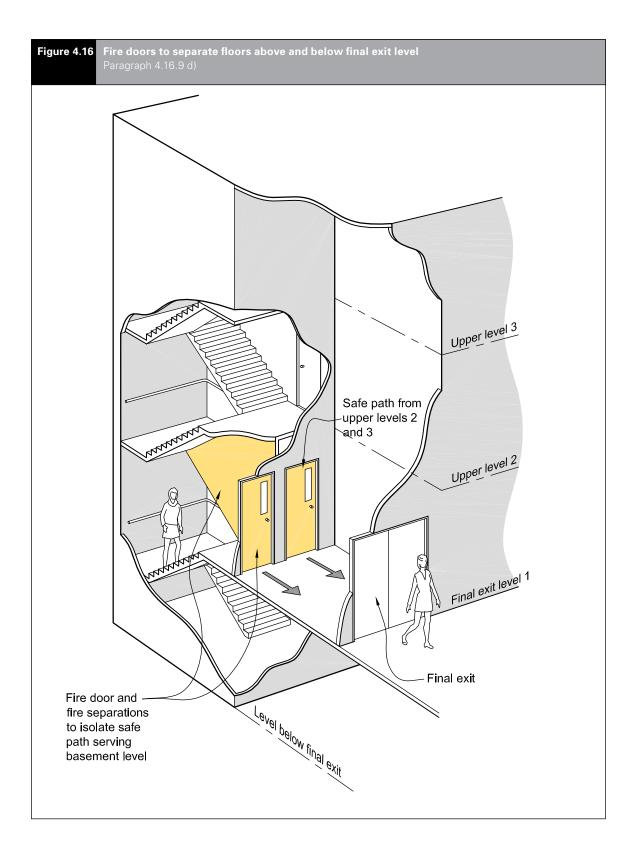
Smoke seals may be of the brush type and need not incorporate intumescent material. However, intumescent seals may be required if the door is also a *fire door*.

- **4.16.3** Doorsets installed in fire separations between firecells and vertical safe paths or protected shafts shall have smoke seals on all edges, except that smoke seals may be omitted:
- a) At the sill of doorsets, and
- b) For lifts, if either:
  - i) the *firecell* is sprinklered and has an automatic smoke detection system, or
  - ii) a *smokecell* is placed between the doors and the rest of the *firecell*, other than when the lift shaft is permitted to be in the vertical *safe path*.

# Fire door and smoke control door installation

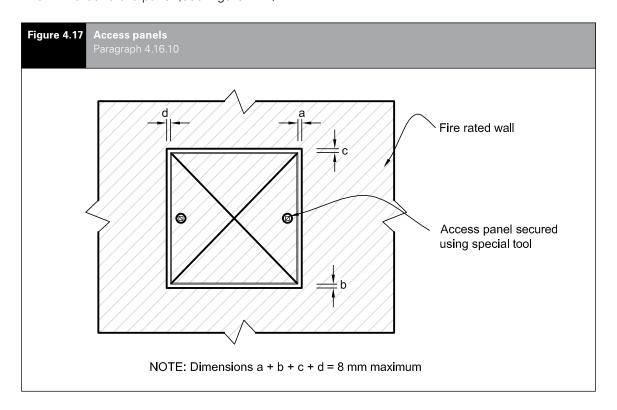
**4.16.4** Fire doors and smoke control doors shall be installed in accordance with Paragraph 3.15.





# Protected shaft access panels

- **4.16.10** Access panels to *protected shafts* shall have the *fire* resistance performance as required by Paragraph 4.16.1 and shall:
- a) Be capable of being opened only with a special tool, and
- b) If smoke seals cannot be provided, be tight-fitting with a maximum total gap of 8 mm around the panel (see Figure 4.17).



# Lift landing doors

**4.16.11** Other than where Paragraph 3.10.3 for a passenger lift within a vertical *safe path* applies, *doorsets* for lift landing doors opening into lift shafts which are *protected shafts* shall be *fire doors* complying with Paragraphs 4.16.1 to 4.16.3 except that an *insulation* rating is not required. Lift landing doors need not be *fire* rated from the shaft side.

## Fire dampers

**4.16.12** Any duct (unless fully enclosed by construction with an FRR no less than required for the fire separation) that passes through a fire separation shall not reduce the fire resistance of the construction (excluding external walls and roofs) through which the duct passes.

Where a *fire damper* is used to maintain the required *fire* resistance it shall:

- a) comply with AS/NZS 1668.1, and
- b) have a *fire integrity* and *insulation* rating no less than that of the *fire separation*, except that the *damper blade* is not required to have an *insulation* rating if the *building* is sprinkler protected or means are provided to prevent *combustible* materials being placed closer than 300 mm to the *fire damper* and air duct.

Fire dampers shall be capable of being readily accessed for servicing.

Amend 2 Dec 2013

Amend 3 Jul 2014

Amend 3 Jul 2014

Amend 2

Dec 2013



#### Fire shutters

- 4.16.13 If a floor has a service opening (eg, for stairs, a conveyor, forklift access or similar installation) which is not used as part of an escape route and which is fitted with a fire shutter, the floor may be treated as a fire separation.
- **4.16.14** The *fire shutter* shall be automatically activated by a signal from a smoke detector.
- **4.16.15** A *fire shutter* shall include a device to retard the rate of closing to no more than 150 mm per second.
- 4.17 Interior surface finishes, floor coverings and suspended flexible fabrics

# Surface finish requirements for walls, ceilings, ducts and insulation

**4.17.1** Surface finish requirements shall be as specified in Table 4.1.

# Foamed plastics and combustible insulating materials

**4.17.2** If foamed plastics building materials or combustible insulating materials form part of a wall or ceiling system, the complete system shall achieve a *Group Number* as specified in Table 4.1 and the foamed plastics shall comply with the flame propagation criteria as specified in AS 1366 for the material being used. This requirement does not apply to building elements listed in Paragraph 4.17.6.

Amend 3 Jul 2014

#### Comment:

The completed system may or may not include a surface lining product enclosing any insulation material from any adjacent occupied space. If a surface lining is not included, then the foamed plastics or combustible insulating materials when tested alone shall achieve a Group Number of 3 (see Appendix A of C/VM2), otherwise a surface lining is also required such that the completed system achieves a Group Number of 3. This paragraph applies to foamed plastics building materials whether exposed to view from the occupied space or enclosed.

Amend 3 Jul 2014

# **Flooring**

- 4.17.3 Flooring shall be either noncombustible or, when tested to ISO 9239-1, shall have a critical radiant flux of not less than that specified in Table 4.2.
- 4.17.4 Paragraph 4.17.3 shall apply to flexible finishes such as carpets, vinyl sheet or tiles, and to finished or unfinished floor surfaces.

| Table 4.1     | Surface finish requirements                                  |                           |   |   |  |  |  |
|---------------|--|---------------------------|---|---|--|--|--|
|               | Exitways All occupied spaces in importance level 4 buildings | All other occupied spaces | Ducts for HVAC<br>systems: internal<br>surfaces | Ducts for HVAC<br>systems: external<br>surfaces |  |  |  |
|               | Maximum permitted G  | roup Number               |   |   |  |  |  |
| Unsprinklered | 1S   | 3                         | 1S  | 3   |  |  |  |
| Sprinklered   | 2  | 3                         | 2   | 3   |  |  |  |

Amend 3 Jul 2014

#### Comment:

The method for assigning the Group Number to a material and for establishing the smoke production rate is specified in Verification Method C/VM2 Appendix A.

Amend 2 Dec 2013

Amend 3 Jul 2014



|   | ical radiant flux r   | equirements   |  |  |  |  |
|---|---|---|--|--|--|--|
| Area of building                            | Minimum critical radiant flux when tested to ISO 9239-1       |   |  |  |  |  |
|   | Buildings not<br>protected with<br>a fire sprinkler<br>system | Buildings<br>protected with<br>a fire sprinkler<br>system |  |  |  |  |
| Exitways in all buildings                   | 2.2 kW/m <sup>2</sup>   | 2.2 kW/m <sup>2</sup>                                     |  |  |  |  |
| Firecells accommodating more than 50 people | 2.2 kW/m <sup>2</sup>   | 1.2 kW/m <sup>2</sup>                                     |  |  |  |  |
| All other occupied spaces                   | 1.2 kW/m <sup>2</sup>   | 1.2 kW/m <sup>2</sup>                                     |  |  |  |  |

# Wood and wood products in floors

4.17.5 In addition to the requirements of Paragraph 4.17.3, where floors in multi-storey buildings are fire separations and where the flooring material is made of wood products (wood products include boards manufactured from wood fibres or chips bound by an adhesive) the flooring material shall have either a thickness of no less than nominally 20 mm, or the floor assembly shall have an FRR of -/30/30 when exposed to fire from the flooring side.

#### Comment:

- 1. Nominal 20 mm thickness includes standard flooring products such as 19 mm particle board or 17 mm plywood. These are acceptable.
- 2. Paragraph 4.17.5 addresses potential fire spread from the upper to lower firecell by limiting fire spread down through the floor assembly. Protecting the upper firecell from a fire in the lower firecell is still also a requirement, achieved by use of fire separations as described in Paragraph 4.13.

Amend 3 Jul 2014

## **Exceptions to surface finish requirement**

- **4.17.6** Surface finish requirements do not apply to:
- a) Small areas of non-conforming product within a firecell with a total aggregate surface area of not more than 5.0 m<sup>2</sup>
- b) Electrical switches, outlets, cover plates and similar small discontinuous areas
- c) Pipes and cables used to distribute power or services

d) Handrails and general decorative trim of any material such as architraves, skirtings and window components, including reveals, provided these do not exceed 5% of the surface area of the wall or ceiling they are part of

Amend 2 Dec 2013

- e) Damp-proof courses, seals, caulking, flashings, thermal breaks and ground moisture barriers
- f) Timber joinery and structural timber building elements constructed from solid wood, glulam or laminated veneer lumber. This includes heavy timber columns, beams, portals and shear walls not more than 3.0 m wide, but does not include exposed timber panels or permanent formwork on the underside of floor/ceiling systems
- g) Individual doorsets, and
- h) Continuous areas of permanently installed openable wall partitions having a surface area of not more than 25% of the divided room floor area or 5.0 m<sup>2</sup>, whichever is less.
- i) DELIBERATELY LEFT BLANK
- j) DELIBERATELY LEFT BLANK

Amend 2 Dec 2013

4.17.7 THIS PARAGRAPH DELIBERATELY LEFT BLANK.

# Suspended flexible fabrics

- 4.17.8 When tested to AS 1530 Part 2, suspended flexible fabrics shall, within all occupied spaces including exitways:
- a) Have a *flammability index* of no greater than 12, and
- b) When used as underlay to roofing (whether or not the space is sprinklered) or exterior cladding that is exposed to view, have a flammability index of no greater than 5.

#### Membrane structures

- **4.17.9** The fabric of structures such as tents, marquees or canopies shall be tested to AS 1530 Part 2 and shall achieve a flammability index of no greater than 12.
- **4.17.10** The requirements for membrane structures need not apply to small occupant loads such as camping tents and horticultural applications.



## Air ducts

**4.17.11** Where air ducts are contained wholly within a *protected shaft*, provided the shaft does not also contain lifts, only the interior *surface finish* of the air duct is required to comply with Table 4.1.

## 4.18 Building services plant

#### **Automatic activation**

**4.18.1** When any smoke detection system is activated, it shall automatically turn off all air-conditioning and mechanical ventilation which is not required or designed for *fire* safety.

#### Comment:

Paragraph 4.18.1 does not apply to non-distributed ventilation and air-conditioning such as typical domestic/commercial heat pump units.

Amend 3 Jul 2014

## Air handling systems

**4.18.2**Where smoke control in air handling systems is required to prevent the recirculation of smoke through an air handling system to other *firecells* in a *building*, these systems shall be as specified in Appendix A A2.1.



# Part 5: Control of external fire spread

#### **CONTENTS**

- 5.1 Fire separation for buildings with more than one title
- 5.2 Horizontal fire spread from external walls
- 5.3 FRRs of external walls
- 5.4 Small openings and fire resisting glazing
- 5.5 Table method for external walls
- 5.6 Horizontal fire spread from roofs and open sided buildings
- 5.7 Vertical fire spread
- 5.8 Exterior surface finishes

# 5.1 Fire separation for buildings with more than one title

- **5.1.1** When a *building* is subdivided so that the *building* straddles more than one title, each part of the *building* located on a separate title, other than titles comprising vehicle parking areas, shall be separated from:
- a) The part of the *building* on an adjacent title, by *fire separations* having an *FRR* meeting the *property rating* in accordance with Paragraph 2.3, and
- b) Any external area in common (unless Paragraph 5.1.2 applies), by external walls complying with Paragraph 5.3, except that, if roofed, the area in common shall be a firecell, separated from adjacent titles by fire separations meeting the property rating in accordance with Paragraph 2.3.

#### Comment:

In a) above, vertical *fire separations* provide *fire* ratings between titles. Floors between titles are also *fire separations* and provide the horizontal separation. See Acceptable Solution C/AS7 for allowances in vehicle parking areas of *buildings* separated into multiple titles.

In b) above, a notional boundary is established between the titles, and the permitted unprotected area in the external walls of both titles is determined with respect to that notional boundary. When the area in common is roofed, the danger to life and adjacent property is increased; hence the need for greater precautions.

**5.1.2** If a *building* is subdivided (as in Paragraph 5.1.1 a)) and all the titles and any areas in common are sprinklered throughout, the requirements for *fire separations* of Paragraph 5.1.1 b) need not apply. However, the requirements for *fire separation* of *safe paths* in Paragraphs 4.9.2 and 4.9.3 shall still apply.



# 5.2 Horizontal fire spread from external walls

#### Separation

- **5.2.1** Specific separation requirements for *unprotected areas* in *external walls* shall be applied in the following circumstances:
- a) If, due to the configuration of a single building or the siting of other buildings on the same property, external walls of adjacent firecells are exposed to each other at an angle of less than 90°, and one or both firecells contain sleeping risk groups or exitways, or
- b) If there are unprotected areas in external walls facing a relevant boundary to other property at an angle of less than 90°.

Errata 1 Feb 2013

Frrata 1

Feb 2013

Errata 1 Feb 2013

#### Comment:

When the vertical planes of two external walls of separate firecells, or of an external wall and a relevant boundary of other property (where the wall faces that boundary), intersect at an angle of less than 90°, there is potential danger of fire spread between firecells or to other property.

**5.2.2** Protection shall be achieved by using one or more of the following approaches:

- a) Unless the firecell is used for storage over a height of 3.0 m, providing a sprinkler system with a water supply complying with NZS 4541 and consisting of two independent supplies one of which is not dependent on town mains
- b) Distance separation (see Paragraph 5.5)
- c) Limiting *unprotected areas* in *external walls* (see Paragraph 5.5)
- d) Using *fire resisting glazing* (see Paragraph 5.4).
- **5.2.3** Where the intersection angle of the *building* and the *relevant boundary* is 90° or greater, there are no requirements and an *unprotected area* of 100% is permitted for the *external wall*.
- **5.2.4** If a wall or part of a wall is less than 1.0 m from the *relevant boundary*, a combination of small *unprotected areas* and *fire resisting glazing* is permitted as detailed in Paragraph 5.4.

- **5.2.5** Table 5.2 applies only to the permitted unprotected area in external walls 1.0 m or more from the relevant boundary. This can be combined with the areas of fire resisting glazing and small unprotected areas in Paragraph 5.4.
- **5.2.6** Regardless of the method adopted, all parts of an *external wall* other than allowable *unprotected areas*, shall have the appropriate *FRR* as specified by the relevant parts of this Acceptable Solution.

## Analysis required for all external walls

**5.2.7** The analysis shall be done for all *external walls* of the *building* to check the permitted *unprotected area* in each wall.

# Notional boundary – firecells on the same property

- **5.2.8** For *firecells* under common *ownership* in the same *building*, or in separate *buildings* on the same property, a *notional boundary* shall be used instead of the *relevant boundary*. In such cases, when applying Tables 5.1, 5.2 and 5.3, the words *relevant boundary* shall be interpreted as *notional boundary*.
- **5.2.9** Where one or both *firecells* on the same property contain *risk groups* SI, SM, SH or *exitways*, analysis shall be done separately for each *firecell* with respect to the same *notional boundary*.

#### 5.3 FRRs of external walls

**5.3.1** Building elements that are part of an external wall that is required to be fire rated shall be fire rated as required by Paragraph 2.3. If a safe path has an external wall, that wall may be 100% unprotected provided any walls between the safe path and adjacent firecells have an FRR determined using the property rating.

Amend 3

**5.3.2** Any part of an *external wall* enclosing a *firecell* and not permitted to be an *unprotected area* shall have an *FRR* based on the *property rating* in accordance with Paragraph 2.3. If the *external wall* is less than 1.0 m from the *relevant boundary* the wall shall be *fire* rated to protect from both directions.

Feb 2013



**5.3.3** When the *unprotected area* of an *external wall* is permitted to be 100%, but the *primary elements* in the line of that wall are required to be *fire* rated, the rating of those *primary elements* shall be no less than the *life rating* in accordance with Paragraph 2.3.

#### Comment:

Primary elements are required to be fire rated in buildings with an escape height of greater than 25 m and where they support, or are an integral part of, other fire rated building elements.

# 5.4 Small openings and fire resisting glazing

- **5.4.1** External wall construction shall meet the following requirements:
- a) Unprotected areas (referred to as Type A areas) and areas of fire resisting glazing (referred to as Type B areas) shall be located to comply with Figure 5.1, and
- b) The remainder of the wall shall be *fire* rated equally for exposure to *fire* on both sides.

# Size and spacing of Type A and Type B areas

- **5.4.2** Type A areas shall be no greater than 0.1 m<sup>2</sup>. Type B areas shall be no greater than permitted by Table 5.1 according to the distance from the *relevant boundary*.
- **5.4.3** The *fire resisting glazing* shall be rated for *integrity* and the *FRR* of both the glazing and the *external wall* shall be in accordance with Paragraph 2.3.
- **5.4.4** There is no limitation on the spacing between adjacent Type A and Type B areas which occur in different *firecells*. Within a *firecell* the following requirements shall apply:
- a) Type A areas shall be no closer, both vertically and horizontally, than 1.5 m to another Type A or to a Type B area
- b) Type B areas shall be no closer to one another, vertically or horizontally, than the dimensions X or Y shown on Figure 5.1, and
- c) Where Type B areas are staggered, rather than being aligned vertically or horizontally, the shortest distance, in any direction, between adjacent areas shall be no less than the greater of the X and Y measurements.



| Errata 1<br>Feb 2013   | Table 5.2/1  | Maxim  | um perc  | entage (      | of unprot  | ected a           | rea for ex              | xternal v   | walls                   |               |                         |               |                         |
|------------------------|--|--|--|---------------|--|-------------------|-------------------------|---|-------------------------|---------------|-------------------------|---------------|-------------------------|
|                        | Risk group<br>WB   | Firecells other than warehouses with storage height greater than 3.0 m but less than 5.0 m |  |               |  |                   |                         |   |                         |               |                         |               |                         |
|                        |  | Percentage of wall area allowed to be unprotected  |  |               |  |                   |                         |   |                         |               |                         |               |                         |
|                        |  | Column 2   |  | Column 3      |  | Colu              | Column 4 Co             |   | umn 5                   | Column 6      |                         | Column 7      |                         |
| Errata 1  <br>Feb 2013 | Minimum distance to relevant boundary (m) (see Figure 5.3) | Angle between wall and <i>relevant</i> boundary up to 45°                                  |  |               | Angle between wall and <i>relevant</i> boundary 46° to 60° |                   |                         | Angle between wall and <i>relevant</i><br>boundary 61° to 89° |                         |               |                         |               |                         |
|                        |  | unspri   | Ith of Width of Width of inklered sprinklered unsprinklered ecell firecell |               | sprin  | sprinklered unspr |                         | th of Width of nklered sprinklered cell firecell              |                         | klered        |                         |               |                         |
|                        |  | Up to<br>10 m  | Greater<br>than<br>10 m  | Up to<br>10 m | Greater<br>than<br>10 m                                    | Up to<br>10 m     | Greater<br>than<br>10 m | Up to<br>10 m   | Greater<br>than<br>10 m | Up to<br>10 m | Greater<br>than<br>10 m | Up to<br>10 m | Greater<br>than<br>10 m |
| Errata 1<br>Feb 2013   | Less than 1  | 0  | 0  | 0             | 0  | 0                 | 0                       | 0   | 0                       | 0             | 0                       | 0             | 0                       |
|                        | 1  | 20   | 20   | 40            | 40   | 20                | 20                      | 40  | 40                      | 25            | 20                      | 50            | 40                      |
|                        | 2  | 25   | 25   | 50            | 50   | 30                | 25                      | 60  | 50                      | 35            | 25                      | 70            | 50                      |
|                        | 3  | 30   | 30   | 60            | 60   | 40                | 30                      | 80  | 60                      | 40            | 30                      | 80            | 60                      |
|                        | 4  | 40   | 35   | 80            | 70   | 50                | 35                      | 100   | 70                      | 50            | 40                      | 100           | 80                      |
|                        | 5  | 50   | 40   | 100           | 80   | 65                | 40                      |   | 80                      | 60            | 50                      |               | 100                     |
|                        | 6  | 60   | 50   |               | 100  | 80                | 50                      |   | 100                     | 75            | 60                      |               |                         |
|                        | 7  | 75   | 55   |               |  | 90                | 60                      |   |                         | 90            | 75                      |               |                         |
|                        | 8  | 90   | 60   |               |  | 100               | 70                      |   |                         | 100           | 90                      |               |                         |
|                        | 9  | 100  | 70   |               |  |                   | 80                      |   |                         |               | 100                     |               |                         |
|                        | 10   |  | 80   |               |  |                   | 90                      |   |                         |               |                         |               |                         |
|                        | 11   |  | 90   |               |  |                   | 100                     |   |                         |               |                         |               |                         |
|                        | 12   |  | 100  |               |  |                   |                         |   |                         |               |                         |               |                         |



Errata 1 Maximum percentage of wall area allowed to be unprotected Table 5.2/2 Feb 2013 Risk group Warehouses with storage height greater than 3.0 m but less than 5.0 m or limited area of storage as per Amend 3 WB Paragraph 2.2.1 Jul 2014 Percentage of wall area allowed to be unprotected Column 2 Column 3 Column 4 Column 5 Column 6 Column 7 Minimum Angle between wall and relevant Angle between wall and relevant Angle between wall and relevant Errata 1 Feb 2013 boundary up to 45° boundary 46° to 60° boundary 61° to 89° distance to relevant Width of Width of Width of Width of Width of Width of boundary unsprinklered sprinklered unsprinklered sprinklered unsprinklered sprinklered (m) (see firecell firecell firecell firecell firecell firecell Figure 5.3) ΑII ΑII ΑII All AII AII Errata 1 Less than 1 0 0 0 0 0 0 Feb 2013 10 20 30 15 30 15 2 15 30 15 35 15 35 3 20 40 20 40 20 40 20 45 25 50 25 50 5 25 50 25 55 30 60 6 30 60 30 60 70 35 7 35 70 35 70 40 80 8 40 80 45 90 50 100 9 85 40 50 100 55 45 90 55 65 10 50 100 60 70 11 12 60 70 80 13 65 80 90 14 70 85 100 15 100 100

Note: For warehouses with storage height 5.0 m or greater, see Acceptable Solution C/AS6 for risk group WS.

Amend 3 Jul 2014

#### Table 5.3 Maximum size of largest permitted single unprotected area in external walls Unsprinklered firecells Sprinklered firecells Minimum distance Minimum distance to Minimum distance Maximum largest Maximum largest to relevant single unprotected adjacent unprotected single unprotected to adjacent boundary (m) area (m²) areas (m) area (m²) unprotected (see Figure 5.3) areas (m) 1 0.5 15 1.5 2 4 35 2.5 3 10 60 3.5 16 96 4 23 8 139 4.5 31 8.5 No restriction No restriction 40 9.5 No restriction No restriction 51 11 No restriction No restriction 9 64 13 No restriction No restriction 10 77 13.5 No restriction No restriction

# 5.6 Horizontal fire spread from roofs and open sided buildings

- **5.6.1** In *buildings* other than offices and laboratories where the roof of an unsprinklered *firecell* is within 1.0 m of a *relevant boundary*, horizontal *fire* spread shall be resisted by either:
- a) Fire rating (for fire exposure from below) that part of the roof within 1.0 m of the relevant boundary. The FRR shall be based on the property rating for the firecell, except that insulation is not required, or
- b) Extending the wall, being a *fire separation* along or adjacent to the *relevant boundary*, no less than 450 mm above the roof to form a parapet.

# Parapets for storage

**5.6.2** For unsprinklered *firecells*, if *combustible* materials are stored on an area of roof within 1.5 m of a *relevant boundary*, but the conditions of Paragraph 5.7.16 (for an adjacent higher wall) do not apply, a parapet shall be *constructed*. The parapet shall extend no less than 1.5 m, or above the top of the stored materials, on the side of the *relevant boundary*. The parapet shall have an *FRR* in accordance with Paragraph 2.3.

#### Comment:

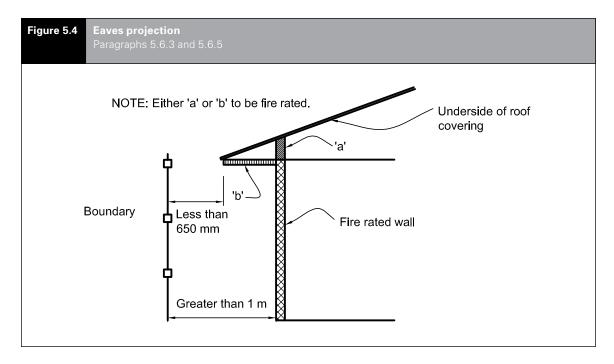
For vehicle parking on roofs, see Acceptable Solution C/AS7.

# **Roof projections**

- **5.6.3** If the *external wall* is required to have an *FRR*, the eaves projection shall be *constructed* with the same *FRR* as the *external wall*. Alternatively, the *external wall* shall be extended to the underside of the roof and the eaves need not be *fire* rated (see Figure 5.4).
- **5.6.4** If the *external wall* is not required to have an *FRR*, roof eaves projecting from that wall need not be rated provided that no part of the eaves *construction* is closer than 650 mm to the *relevant boundary*.
- **5.6.5** If the *external wall*, on its own, is not required to have an *FRR*, but roof eaves extend to within 650 mm of the *relevant boundary*, the total eaves *construction* and the *external wall* from which they project shall have an *FRR* in accordance with Paragraph 2.3 (see Figure 5.4).

#### Comment:

Eaves *construction* includes the guttering or spouting and any other projections from the eaves, although guttering or spouting need not be *fire* rated.





#### Open sided buildings

- **5.6.6.** An open sided *building* may be either a detached *building* or be connected to another *building* (see Figure 5.5). For the open sided *building* to be deemed 'detached', the horizontal distance between the other *building* and the roof of the open sided *building* shall be no less than:
- a) 1.0 m for a roof area exceeding 40 m<sup>2</sup>, and
- b) 0.3 m for a roof area no greater than 40 m<sup>2</sup>.
- **5.6.7** A *building* having only a single floor level may be *constructed* with walls and roof having 100% *unprotected area* provided that:
- a) At least two sides of the perimeter wall are completely open to the environment, and
- b) If attached to another building, both buildings are under the control of the same occupancy, and
- c) For unlimited roof plan areas, no part of the roof is closer than 3.0 m to a relevant boundary, and
- d) For roof plan areas of no greater than 40 m², no part of the roof is closer than 0.3 m to a relevant boundary.

#### Comment:

Examples of open sided *buildings* having a roof area exceeding 40 m<sup>2</sup> are loading canopies, while those with roof areas of less than 40 m<sup>2</sup> would be structures such as lean-to's.

**5.6.8** If a floor projects beyond the face of any part of an *external wall* which requires a *property rating*, or any part of the projection is closer than 1.0 m to the *relevant boundary*, the floor projection shall have the same *FRR* as the floor inside the *external wall*, and exposed exterior faces of the projection shall comply with Paragraph 5.8.

# 5.7 Vertical fire spread

#### **Roofs**

- **5.7.1** Sleeping *risk groups, other property* and external *exitways* shall be protected against vertical *fire* spread from roofs.
- **5.7.2** Protection against *fire* spread shall be achieved using one or more of the following methods:

- a) Separation by distance
- b) Fire rating the adjoining external wall
- c) Fire rating all or part of the roof against the threat of fire from the underside
- d) Installing sprinklers in the *firecell* below the roof.

#### **External exitways over roofs**

**5.7.3** Subject to Paragraph 3.11.4, when an external *exitway* crosses a roof or is above or adjacent to a roof on the same or another *building*, the roof within 3.0 m of any part of the *exitway*, and all supporting elements, shall have an *FRR* in accordance with Paragraph 2.3.

## **Primary elements**

- **5.7.4** *Primary elements* providing support to an area of *fire* rated roof shall have an *FRR* of no less than that of the roof.
- **5.7.5** When supporting an unrated roof:
- a) Primary elements such as columns or walls which are required to be fire rated shall be rated from floor level to the underside of the roof framing members, and
- b) Any roof framing members connected to these *fire* rated columns or walls shall also be rated if their collapse in *fire* would cause the consequential collapse of the rated columns or walls.

# Fire spread from an adjacent lower roof

**5.7.6** Fire spread from a roof close to and lower than an external wall shall be avoided by compliance with Paragraph 5.7.7 where firecells behind the wall contain:

Errata 1 Feb 2013

- a) Other property, or
- b) Sleeping *risk groups* SI or SM in the same *building* (as the lower roof), or in an adjacent *building* on the same title, or
- c) Exitways in the same building (as the lower roof), or in an adjacent building on the same title.

Amend 3 Jul 2014

**5.7.7** Where the distance between any part of an *external wall* and a lower roof is less than 9.0 m vertically or 5.0 m horizontally (see Figure 5.6), protective measures shall be applied either to the roof as specified in Paragraph 5.7.8 or to the wall as specified in Paragraph 5.7.9.



Amend 3

Jul 2014

# Appendix B (normative): Fire sprinkler systems

#### **B1.1 Introduction**

**B1.1.1** Wherever sprinklers are required by this Acceptable Solution, they shall comply with the relevant New Zealand Standard, amended as shown in Paragraphs B2.1 and B3.1.

# **B2.1** Automatic fire sprinkler systems

B2.1.1 NZS 4541 is amended as follows:

Clause 103 Definitions

Sprinkler system A system including:

- (a) to (i) No change.
- (i) Delete.
- (k)Delete.
- (I) No change.

Clause 205 Delete entire clause.

Amend 2 Clause 209

Delete entire clause.

Dec 2013

Clause 1203 Routine Surveys

**Clause 1203.1** Delete first two paragraphs and replace with:

"It is important that a sprinkler system at all times complies with this Standard as amended by Paragraph B2.1 of Appendix B to C/AS5 in all respects. To ensure that building alterations, changes in process or storage patterns or progressive deterioration of system components do not prejudice system compliance, a comprehensive survey shall be carried out biennially at intervals not exceeding 28 months. Such surveys shall be carried out by an independent qualified person."

Amend 2 Dec 2013

# **B3.1** Residential fire sprinkler systems

B3.1.1 NZS 4515 is amended as follows:

Clause 1.5 Definitions

Sprinkler system A system including:

(a) to (g)

No change.

(h)

Delete.

Clause 1.11

Delete entire clause.

Clause 2.1.2 Clause 2.1.3

Delete.

Delete.

# Appendix C (normative): Test methods

#### C1.1 General

This Appendix contains test methods for confirming that specific building elements satisfy relevant provisions of the Acceptable Solutions for Protection from Fire. It includes both established standard tests and other test methods for building elements in situations where standard tests are unavailable.

#### Comment:

Regardless of the year of the Standard incorporated by reference in this Acceptable Solution, there is no intention to require the building elements listed here to be retested to the current edition of the relevant Standard when they have previously been tested to an earlier version of that Standard in force at the date of testing

Jul 2014

# C2.1 Flammability of floor coverings

Materials shall be assigned a critical radiant flux when tested to:

ISO 9239 Reaction to fire tests for flooring -Part 1: Determination of the Burning Behaviour using a radiant heat source.

Amend 3

Or in lieu of testing refer to Table B1 of Appendix B of C/VM2.

# C3.1 Flammability of suspended flexible fabrics and membrane structures

Materials shall be assigned a *flammability* index when tested to:

AS 1530 Methods for fire tests on building materials and structures -

Part 2: Test for flammability of materials.

#### C4.1 Properties of lining materials

#### C4.1.1 Combustibility test

Materials shall be classified as noncombustible or combustible when tested to:

AS 1530 Methods for fire tests on building materials and structures -

Part 1: Combustibility test for materials

C4.1.2 Material for internal surface linings shall be given a Group Number in accordance with Appendix A of C/VM2 and tested to either:

ISO 5660 Reaction-to-fire tests Part 1 Heat release rate (cone calorimeter method), and Part 2 Smoke production rate (dynamic method), or

ISO 9705 Fire tests - Full scale room test for surface products.

Frrata 1

Or in lieu of testing refer to Table A1 of Appendix A of C/VM2.

Amend 3 Jul 2014

#### C5.1 Fire resistance

**C5.1.1** Primary and secondary elements, closures and fire stops shall be assigned a fire resistance rating (FRR) when tested to:

- a) AS 1530 Methods for fire tests on building materials and structures -Part 4: Fire resistance tests of elements of building construction, or
- b) NZS/BS 476 Fire tests on building materials and structures - Parts 21 and 22.

Errata 1 Feb 2013

## **C5.1.2** *Fire stops* shall be tested:

- a) In circumstances representative of their use in service, paying due regard to the size of expected gaps to be fire stopped, and the nature of the fire separation within which they are to be used, and
- b) In accordance with AS 4072: Components for the protection of openings in fireresistent separating elements -Part 1: Service penetrations and control joints.

# C6.1 Fire doors and smoke control doors

**C6.1.1** Fire doors shall be evaluated in circumstances representative of their use in service, and shall comply with NZS 4520 Fire-resistant doorsets.



#### Smoke control doors

**C6.1.2** A door shall be deemed to be a *smoke control door* if, in addition to the requirements in this Acceptable Solution for *smoke control doors:* 

- a) The door is a *fire door* that is fitted with appropriate smoke seals, or if:
- b) It is constructed with solid core leaves.
   Solid timber core leaves, when used,
   shall have a leaf thickness of no less than
   35 mm. and

Amend 2 Dec 2013

> c) It is provided with smoke seals as required by this acceptable solution. Smoke seals shall be in continuous contact with the mating element, and located so as to minimise interruption by hardware, and

Amend 2

- d) The frames are constructed of timber, and the jambs are no less than 30 mm thick, and
- e) Any vision panel cut-outs are no less than 150 mm from the leaf edges.
- f) The maximum average clearances (excluding pre-easing) are
  - i) Leaf to frame 3 mm
  - ii) Leaf to leaf 5 mm
  - iii) Leaf to top of any floor covering 10 mm, and
- g) Any additional facings shall be adhesive fixed, and
- h) It is provided with signage identifying it as a smoke control door in accordance with Acceptable Solution F8/AS1.

#### **Frictional forces**

**C6.1.3** The forces required to open any *fire* door or smoke control door on an escape route shall not exceed 67 N to release the latch, 133 N to set the door in motion, and 67 N to open the door to the minimum required width. These forces shall be applied at the latch stile. These requirements do not apply to horizontal sliding doors in *risk group* SI or to power-operated doors.

## **Self-closing provision**

**C6.1.4** All *fire* and *smoke control door* leaves shall be self-closing, and provision shall be made for the self-closing device to be adjustable during commissioning to satisfy

the requirements of Paragraph C6.1.3 after installation.

**C6.1.5** Where it is desirable in normal circumstances for a *fire door* or *smoke control door* to operate freely, it is acceptable to use a self-closer mechanism which activates in the event of *fire* but does not operate at other times.

#### Comment:

- These circumstances can occur where people are under care. Leaving the door to the occupant's room (or suite) open, reduces that occupant's feeling of isolation and permits ready observation by staff.
- 2. Self-closers can be an obstruction to the elderly and people with disabilities, who may have difficulty in opening the door against the pressure applied by the self-closer. Acceptable Solution C/AS3 Paragraph 4.6 describes situations where smoke control doors do not have to be self closing where they are used within a group sleeping area or suite

#### Automatic smoke-sensing devices

**C6.1.6** Automatic smoke-sensing devices complying with NZS 4512, if used, shall be positioned within the stream of air that passes the door when the *smoke control door* is fully open.

# C7.1 Fire properties of external wall cladding systems

**C7.1.1** *Fire* properties of *external wall* cladding systems shall be determined in accordance with:

ISO 5660 Reaction-to-fire tests – Heat release, smoke production and mass loss rate –

Part 1: Heat release rate (cone calorimeter method).

- **C7.1.2** In addition to meeting the general requirements of ISO 5660 Part 1, testing shall be in accordance with the following specific requirements:
- a) An applied external heat flux of 50 kW/m², and
- b) A test duration of 15 minutes,
- c) The total heat release measured from start of the test,
- d) Sample orientation horizontal, and
- e) Ignition initiated by the external spark igniter.



**C7.1.3** Timber claddings which have a *fire* retardant treatment incorporated in or applied to them shall be subjected to the regime of accelerated weathering described in ASTM D 2898 Method B with the water flow rate from Method A before testing in accordance with the requirements of Paragraph C7.1.1.

**C7.1.4** External wall cladding systems which comprise only materials which individually are classified as *non-combustible* may be deemed to satisfy all the requirements of Paragraph 5.8.1.

#### Comment:

The non-combustible classification represents a more onerous performance level than those required by Paragraph 5.8.1 and is therefore acceptable. A non-combustible classification may be claimed only if the respective materials have been subjected to testing as described in Paragraph C7.1.1.

**C7.1.5** Claddings incorporating a metal facing with a melting point of less than 750°C covering a *combustible* core or insulant shall be tested as described in Paragraph C7.1.2 without the metal facing present.

#### Comment:

Aluminium has a melting point of less than 750°C.



# Index

References are to the relevent paragraphs, figures or tables in **C/AS5** unless otherwise stated. References to Appendices are prefixed by the Appendix letter.

| Alterations and changes of use   |
|--|
| <b>Control of external fire spread</b>   |
| Exterior surface finishes  |
| Table 5.1  Horizontal fire spread from external walls  |
| Analysis required for all external walls   |
| Horizontal fire spread from roofs and open-sided buildings 5.6 Open sided buildings 5.6 Open sided buildings 5.6 Parapets for storage 5.6.2 Roof projections 5.6.3, 5.6.4, 5.6.5, Figure 5.4 Vertical fire spread 5.7 Different levels of the same building 5.7.10, 5.7.11, Figure 5.7 External thermal insulation – multi-storey buildings 5.7.18, Figure 5.8 Roofs 5.7.1, 5.7.2 External exitways over roofs 5.7.3   |
| Fire spread from an adjacent lower roof 5.7.6, 5.7.7, 5.7.8, 5.7.9, Figure 5.6  Primary elements   |
| Roof storage   |
| Control of internal fire and smoke spreadPart 4Building services plant4.18Air handling systems4.18.2Automatic activation4.18.1Closures in fire and smoke separations4.16Doorset markings4.16.5, 4.16.6Fire door and smoke control door installation4.16.4Fire doors4.16.9, Figures 4.14, 4.15, 4.16Glazing4.16.7Lift landing doors4.16.11Introduction4.16.1, 4.16.2, 4.16.3Protected shaft access panels4.16.10, Figure 17Smoke control doors4.16.8, Figures 4.12, 4.13 and 4.14 |



|                        | Control of internal fire and smoke spread continued                |
|------------------------|--|
|                        | Concealed spaces   |
|                        | Cavity barriers in walls and floors .4.15.3, Figures 4.10 and 4.11 |
|                        | Construction4.15.5   |
| Errata 1  <br>Feb 2013 | Exceptions   |
| Feb 2013               | Within firecells   |
|                        | Exitways see Exitways  |
|                        | Firecells  |
|                        | Fire stopping  |
|                        | Fire stops   |
|                        | Introduction   |
|                        | Fire dampers   |
|                        | Fire shutters  |
|                        | Floors   |
|                        | Basement floors  |
|                        | Gantries, walkways and similar structures4.13.8                    |
|                        | Intermediate floors 4.13.4, 4.13.5, 4.13.6, 4.13.7                 |
|                        | Glazing in fire and smoke separations 4.2                          |
|                        | Fire doors and smoke control doors 4.2.4, 4.2.5                    |
|                        | Interior surface finishes, floor coverings                         |
|                        | and suspended flexible fabrics 4.17.1, Table 4.1                   |
| Amend 3 I              | Air ducts  |
| Jul 2014               | Combustible insulating materials                                   |
|                        | Flooring   |
|                        | Wood and wood panel products                                       |
|                        | Foamed plastics  |
|                        | Membrane structures 4.17.9, 4.17.10                                |
|                        | Suspended flexible fabrics 4.17.8  Intermittent activities         |
|                        | Plant, boiler and incinerator rooms 4.10.3, 4.10.4 Figure 4.5      |
|                        | Solid waste storage  |
|                        | Support activities   |
|                        | Long corridor subdivision 4.12, Figure 4.7                         |
|                        | Protected shafts 4.11, Figure 4.6                                  |
|                        | Access panels  |
|                        | Fire separation 4.11.2, 4.11.3                                     |
|                        | Lifts, conveyors and services                                      |
|                        | Openings   |
|                        | Solid waste and linen chutes 4.11.5, 4.11.6                        |
|                        | Structural stability during fire                                   |
|                        | Building elements with an FRR                                      |
|                        | Horizontal stability   |
|                        | Unrated primary elements   |
|                        | Vertical stability   |
|                        | Subfloor spaces  |
|                        | Vertical safe path smoke separation                                |